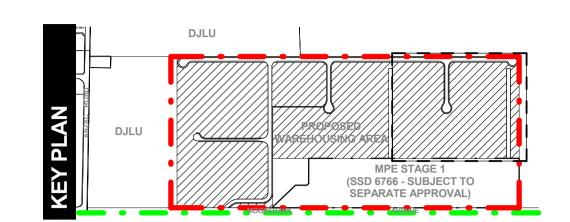
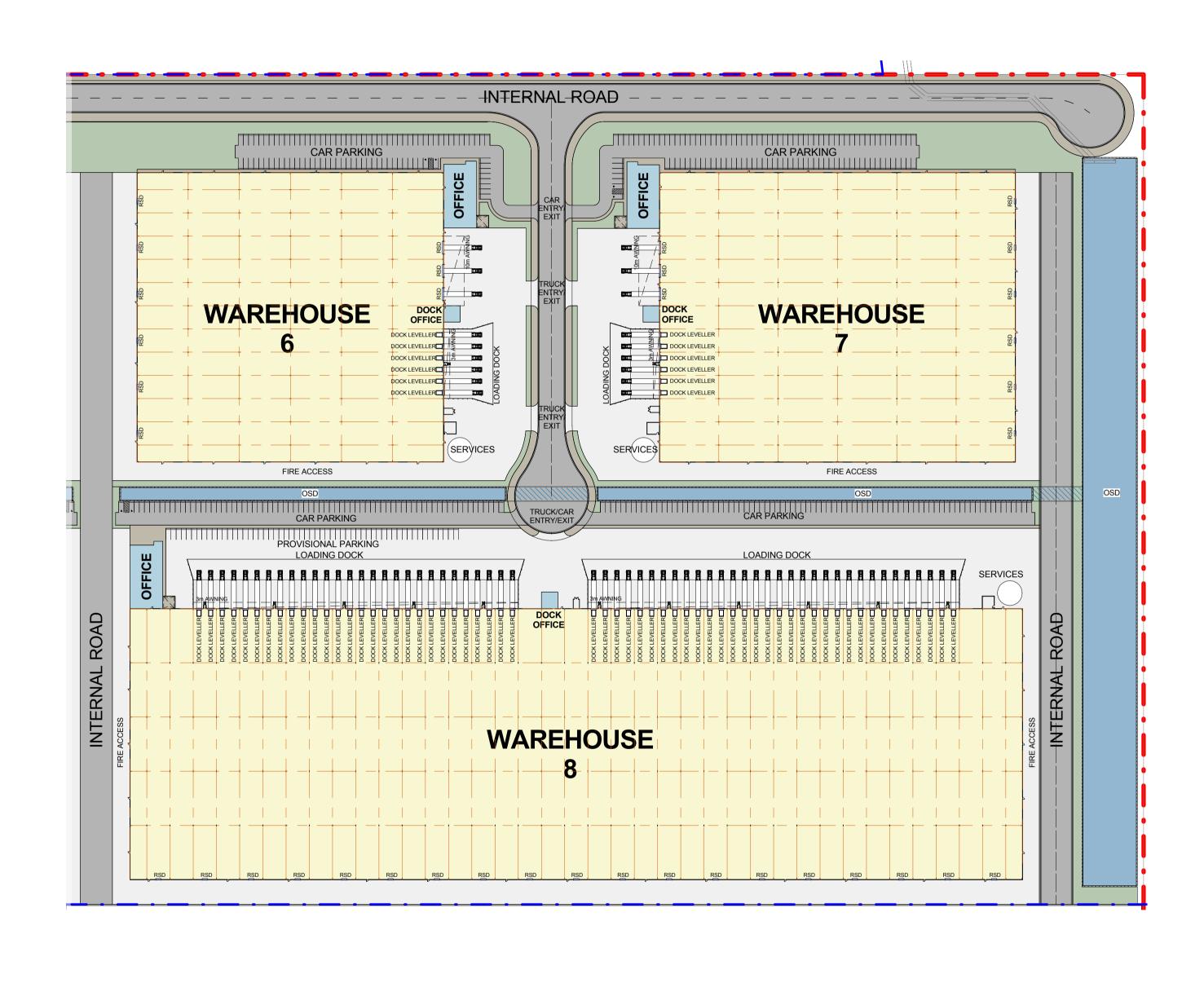

AREA C SITE PLAN



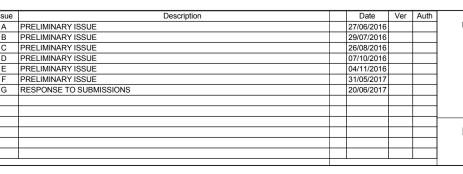


1 AREA C - SITE PLAN
1: 1500



Z

This drawing and design is subject to Reid
Campbell (NSW) Pty Ltd copyright and may
not be reproduced without prior written
consent. Contractor to verify all dimensions
on site before commencing work. Report all
discrepancies to project manager prior to
construction. Figured dimensions to be taken
in preference to scaled drawings. All work is
to conform to relevant Australian Standards
and other Codes as applicable, together with
other Authorities' requirements and
regulations.



MOOREBANK PRECINCT EAST STAGE 2

MOOREBANK AVENUE, MOOREBANK, NSW



TACTICAL

Architect

REIDCAMPBELL

Architecture, Interiors, Planning

ACN 002 033 801 ABN 28 317 605 875

Level 15, 124 Walker Street

North Sydney NSW 2060 Australia

Tel: 61 02 9954 5011 Email: sydney@reidcampbell.com

Fax: 61 02 9954 4946 Web: www.reidcampbell.com

AREA C SITE PLAN

Drawn Checked Print Date Scale @ A1

MF SK 20/06/2017 As indicated

Project Number Document Number Issue

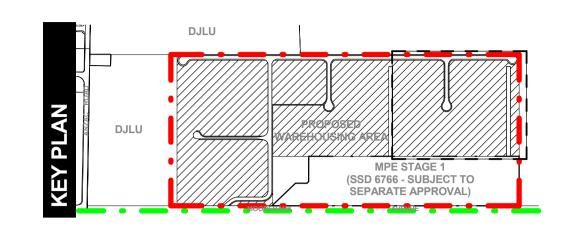
115123 SSS2- RCG-AR-DWG-1301 G

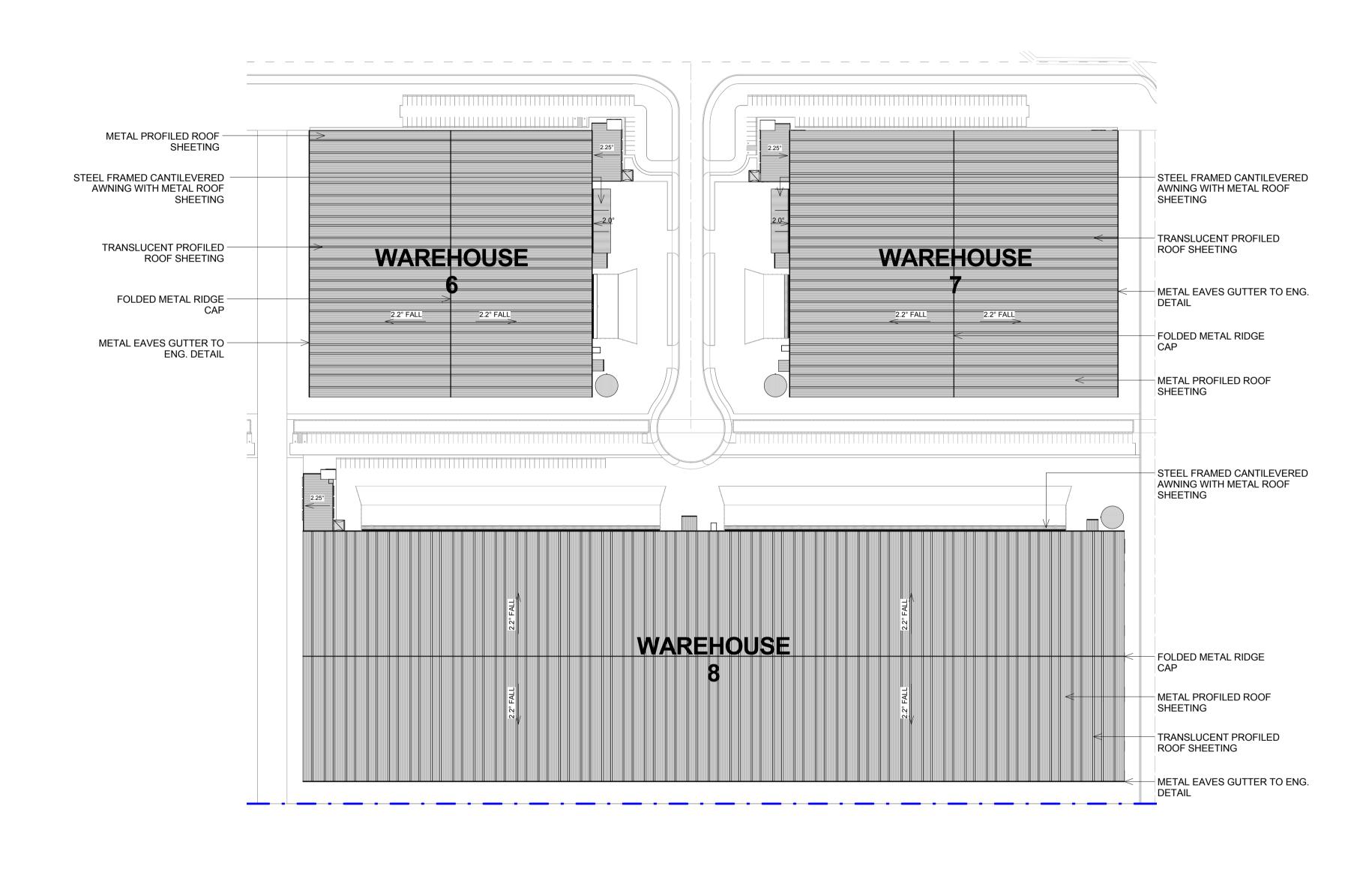
Drawing Number

115123_A_SSD_1301


AREA C ROOF PLAN

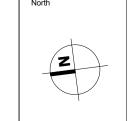




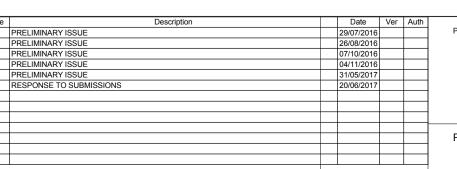


1 AREA C - ROOF PLAN
1: 1500





This drawing and design is subject to Reid Campbell (NSW) Pty Ltd copyright and may not be reproduced without prior written consent. Contractor to verify all dimensions on site before commencing work. Report all discrepancies to project manager prior to construction. Figured dimensions to be taken in preference to scaled drawings. All work is to conform to relevant Australian Standards and other Codes as applicable, together with other Authorities' requirements and regulations.



MOOREBANK PRECINCT EAST STAGE 2

MOOREBANK AVENUE, MOOREBANK, NSW





Architect

REIDCAMPBELL

Architecture, Interiors, Planning

ACN 002 033 801 ABN 28 317 605 875

Level 15, 124 Walker Street

North Sydney NSW 2060 Australia


Tel: 61 02 9954 5011 Email: sydney@reidcampbell.com

Fax: 61 02 9954 4946 Web: www.reidcampbell.com

AREA C ROOF PLAN

Drawn	Checked	Print Date	Scale @ A1
MF	SK	20/06/2017	As indicated
Project N	lumber	Document Number	Issue
11512	23	SSS2- RCG-AR-DWG-13	502 F
Drawing	Number		
11	5123	3_A_SSD_1	302
	MF Project N 11512 Drawing	MF SK Project Number 115123 Drawing Number	MF SK 20/06/2017 Project Number Document Number 115123 SSS2- RCG-AR-DWG-13 Drawing Number

AREA C WAREHOUSE 6 FLOOR PLAN



WAREHOUSE 6 FLOOR PLAN 1303

> NOTES:
>
> 1. ALL LEVELS AND EXTENTS ARE INDICATIVE & SHOULD BE READ IN CONJUNCTION WITH CIVIL ENG. DWGS FOR FINAL LEVELS OF ALL EARTH WORKS AND EXCAVATION.
>
> 2. ALL SERVICES RELOCATION TO BE

LEGEND:

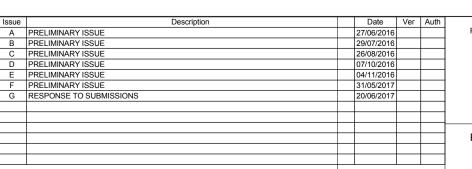
CONFIRMED BY ENG. Drawn Checked Print Date

ROLLER SHUTTER DOOR

ON SITE DETENTION

DOWN PIPE

This drawing and design is subject to Reid Campbell (NSW) Pty Ltd copyright and may consent. Contractor to verify all dimensions on site before commencing work. Report all discrepancies to project manager prior to construction. Figured dimensions to be taken in preference to scaled drawings. All work is to conform to relevant Australian Standards and other Codes as applicable, together with other Authorities' requirements and



MOOREBANK PRECINCT EAST STAGE 2

MOOREBANK AVENUE, MOOREBANK, NSW





Architecture, Interiors, Planning ACN 002 033 801 ABN 28 317 605 875 Level 15, 124 Walker Street North Sydney NSW 2060 Australia Tel: 61 02 9954 5011 Email: sydney@reidcampbell.com

Fax: 61 02 9954 4946 Web: www.reidcampbell.com

AREA C WAREHOUSE 6 FLOOR PLA

	Diawii	Officered	Tillit Date	Oca	ic w Ai
	MF	SK	20/06/2017	As in	dicated
N	Project N	lumber	Document Number		Issue
	11512	23	SSS2-RCG-AR-DW	G-1303	G
	Drawing	Number			
	11	5123	3 A SSD	130	3

AREA C WAREHOUSE 6 ELEVATIONS 1

TRANSLUCENT PROFILED METAL PROFILED **ROOF SHEETING ROOF SHEETING** WAREHOUSE RIDGE LEVEL RL+ 31.20 PROPOSED GROUND LEVEL RL+ 17.50 OFFICE PRECAST CONCRETE DADO WALL PANEL WITH METAL CLADDING FIXED TO STRUCTURAL STEEL

149500 - FOLDED METAL RIDGE CAP METAL EAVES GUTTER METAL PROFILED TO ENG. DETAIL **ROOF SHEETING** WAREHOUSE RIDGE LEVEL RL+ 31.20 PROPOSED GROUND LEVEL RL+ 17.50 PRECAST CONCRETE DADO WALL PANEL WITH METAL CLADDING FIXED TO STRUCTURAL STEEL

WAREHOUSE 6 - EAST ELEVATION

LEGEND: FIRE DOOR ROLLER SHUTTER DOOR DOWN PIPE

WAREHOUSE

NOTES:

1. ALL LEVELS AND EXTENTS ARE INDICATIVE & SHOULD BE READ IN CONJUNCTION WITH CIVIL ENG. DWGS FOR FINAL LEVELS OF ALL EARTH WORKS AND EXCAVATION.

2. ALL SERVICES RELOCATION TO BE

This drawing and design is subject to Reid Campbell (NSW) Pty Ltd copyright and may not be reproduced without prior written consent. Contractor to verify all dimensions on site before commencing work. Report all discrepancies to project manager prior to construction. Figured dimensions to be taken in preference to scaled drawings. All work is to conform to relevant Australian Standards and other Codes as applicable, together with other Authorities' requirements and regulations.

Issue A PRELIMINARY ISSUE PRELIMINARY ISSUE PRELIMINARY ISSUE RESPONSE TO SUBMISSIONS

MOOREBANK PRECINCT EAST STAGE 2

MOOREBANK AVENUE, MOOREBANK, NSW



TACTICAL GROUP

Architecture, Interiors, Planning ACN 002 033 801 ABN 28 317 605 875 Level 15, 124 Walker Street North Sydney NSW 2060 Australia Tel: 61 02 9954 5011 Email: sydney@reidcampbell.com

Fax: 61 02 9954 4946 Web: www.reidcampbell.com

AREA C WAREHOUSE 6 ELEVATIONS 1

Drawn	Checked	Print Date	Scale @ A1		
MF	SK	20/06/2017 A	s indicated		
Project N	Number	Document Number	Issue		
11512	23	SSS2-RCG-AR-DWG-130	04 F		
Drawing	Number				
115123_A_SSD_1304					

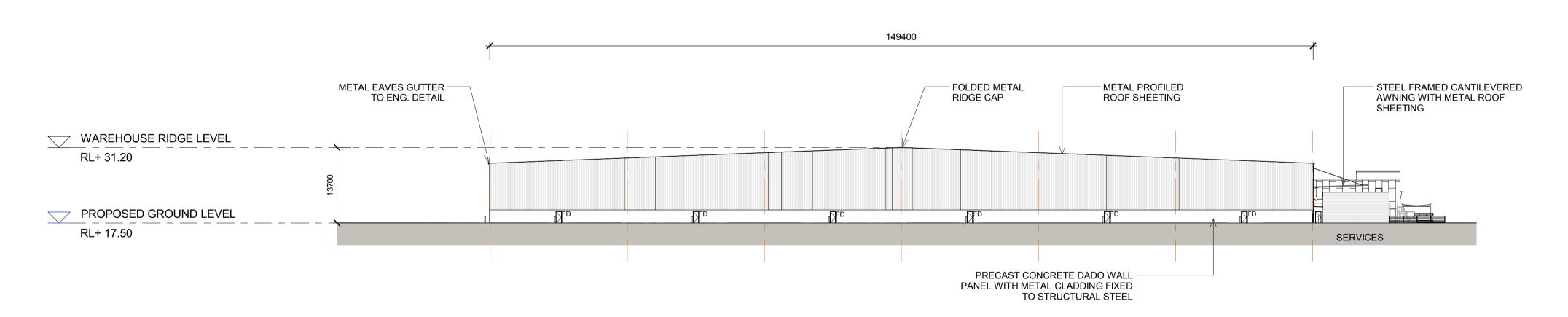
WAREHOUSE 6 - NORTH ELEVATION 1:500

AREA C WAREHOUSE 6 ELEVATIONS 2

141100 METAL EAVES GUTTER TRANSLUCENT PROFILED -STEEL FRAMED CANTILEVERED TO ENG. DETAIL **ROOF SHEETING** AWNING WITH METAL ROOF SHEETING WAREHOUSE RIDGE LEVEL RL+ 31.20 PROPOSED GROUND LEVEL RL+ 17.50 OFFICE PRECAST CONCRETE DADO WALL PANEL WITH METAL CLADDING FIXED TO STRUCTURAL STEEL

WAREHOUSE 6 - SOUTH ELEVATION

1:500



WAREHOUSE 6 - WEST ELEVATION

1:500

NOTES:

1. ALL LEVELS AND EXTENTS ARE INDICATIVE & SHOULD BE READ IN CONJUNCTION WITH CIVIL ENG. DWGS FOR FINAL LEVELS OF ALL EARTH WORKS AND EXCAVATION.

2. ALL SERVICES RELOCATION TO BE CONFIRMED BY ENG.

FIRE DOOR

ROLLER SHUTTER DOOR

LEGEND:

This drawing and design is subject to Reid Campbell (NSW) Pty Ltd copyright and may not be reproduced without prior written consent. Contractor to verify all dimensions on site before commencing work. Report all discrepancies to project manager prior to construction. Figured dimensions to be taken in preference to scaled drawings. All work is to conform to relevant Australian Standards and other Codes as applicable, together with other Authorities' requirements and

regulations.

MOOREBANK PRECINCT EAST STAGE 2

MOOREBANK AVENUE, MOOREBANK, NSW



Project Manager

TACTICAL

GROUP

Architect

REIDCAMPBELL

Architecture, Interiors, Planning

ACN 002 033 801 ABN 28 317 605 875

Level 15, 124 Walker Street

North Sydney NSW 2060 Australia

Tel: 61 02 9954 5011 Email: sydney@reidcampbell.com

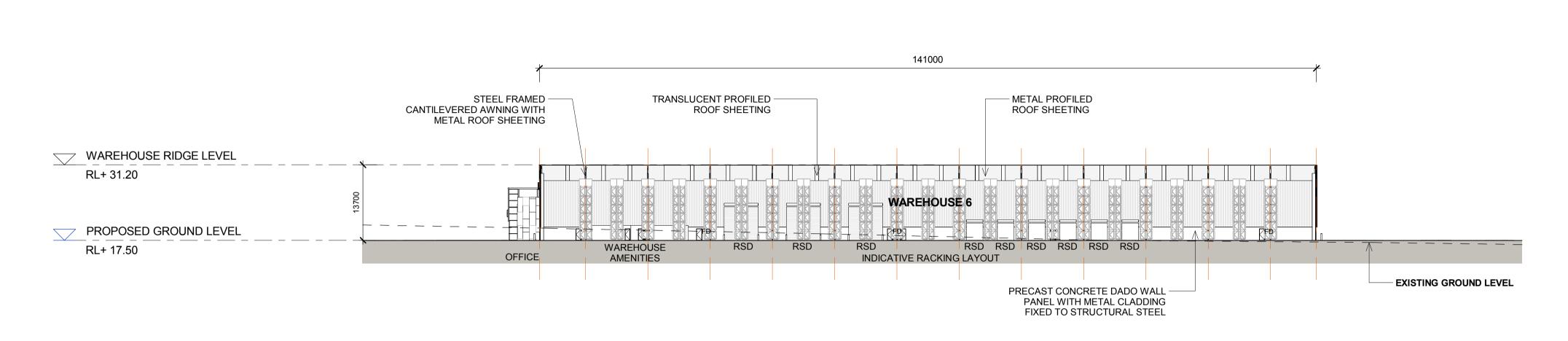
Fax: 61 02 9954 4946 Web: www.reidcampbell.com

AREA C WAREHOUSE 6 ELEVATIONS 2

Drawn	Checked	Print Date	Scale @ A1
MF	SK	20/06/2017	As indicated
Project N	Number	Document Number	Issue
11512	23	SSS2-RCG-AR-DWG	-1305 F
Drawing	Number		
11:	5123	3_A_SSD_	1305

WAREHOUSE W

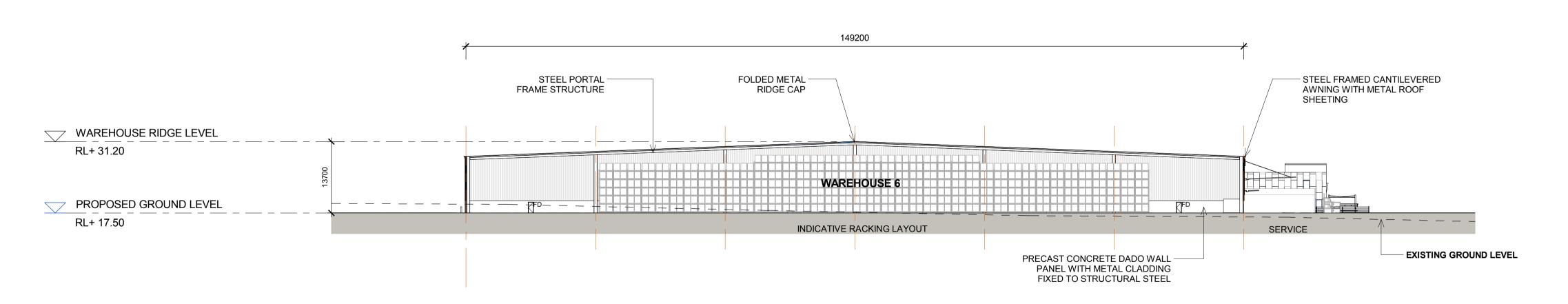
AREA C WAREHOUSE 6 SECTIONS



WAREHOUSE WAREHOUSE

WAREHOUSE 6 - SECTION A

1:500



WAREHOUSE 6 - SECTION B

1:500

This drawing and design is subject to Reid Campbell (NSW) Pty Ltd copyright and may not be reproduced without prior written consent. Contractor to verify all dimensions on site before commencing work. Report all discrepancies to project manager prior to construction. Figured dimensions to be taken in preference to scaled drawings. All work is to conform to relevant Australian Standards and other Codes as applicable, together with other Authorities' requirements and regulations.

MOOREBANK PRECINCT EAST STAGE 2

MOOREBANK AVENUE, MOOREBANK, NSW



TACTICAL GROUP

Architect

REIDCAMPBELL

Architecture, Interiors, Planning

ACN 002 033 801 ABN 28 317 605 875

Level 15, 124 Walker Street

North Sydney NSW 2060 Australia

Tel: 61 02 9954 5011 Email: sydney@reidcampbell.com

Fax: 61 02 9954 4946 Web: www.reidcampbell.com

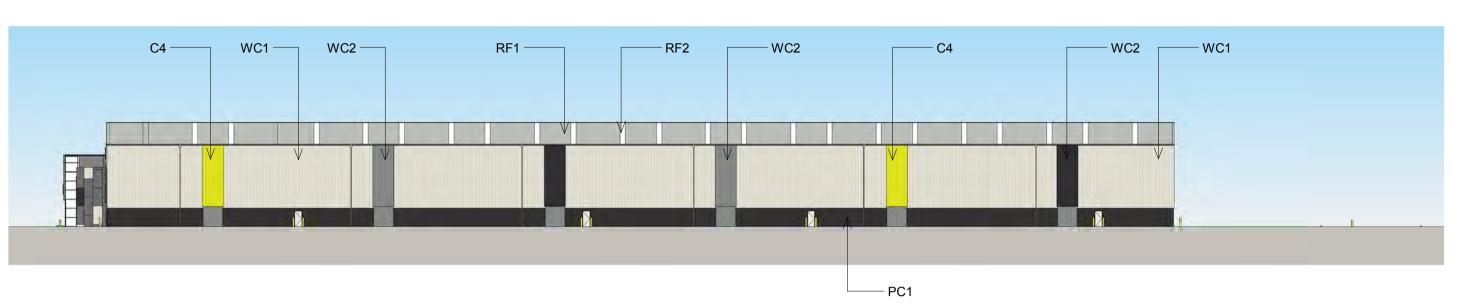
AREA C WAREHOUSE 6 SECTIONS

	RKS	CES RELOCATION TO BY ENG.			
Drawn	Checked	Print Date	Scale @ A1		
MF	SK	20/06/2017	As indicated		
Project 1 11512		Document Number SSS2-RCG-AR-DV	VG-1306 F		
Drawing Number					
115123_A_SSD_1306					

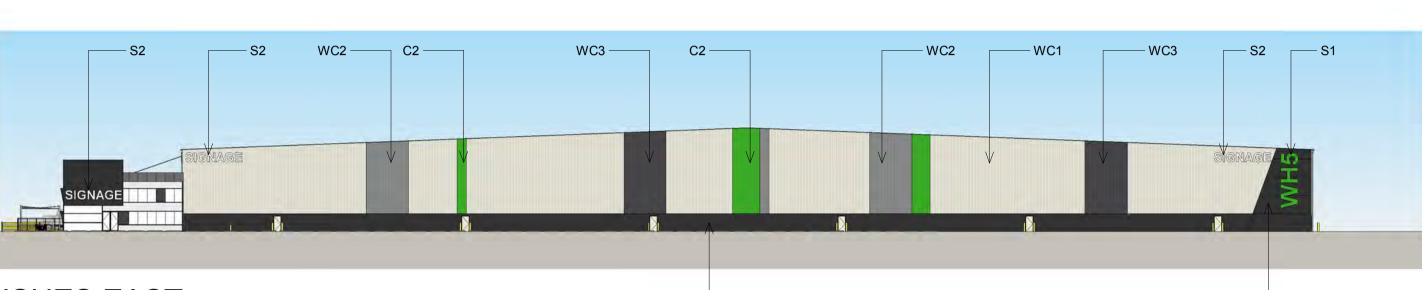
NOTES:

1. ALL LEVELS ARE INDICATIVE & SHOULD BE READ IN CONJUNCTION WITH CIVIL ENG. DWGS FOR FINAL LEVELS OF ALL EARTH

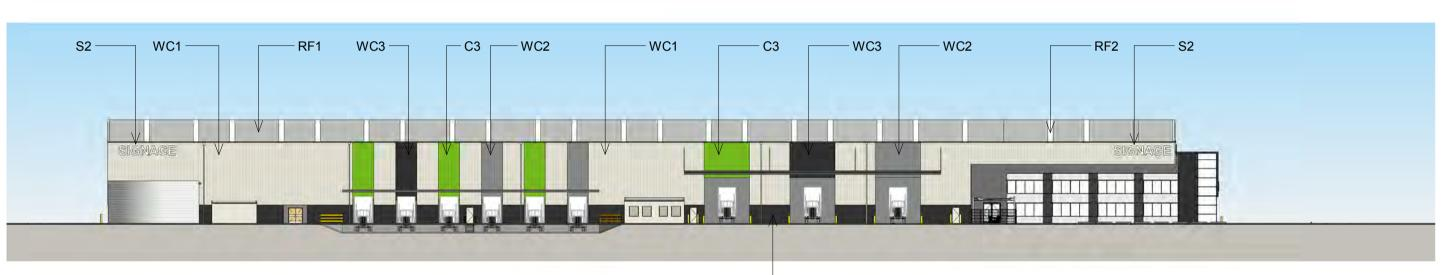
AREA C WAREHOUSE 6 EXTERNAL FINISHES



WAREHOUSE 6 - EXTERNAL FINISHES NORTH 1:500

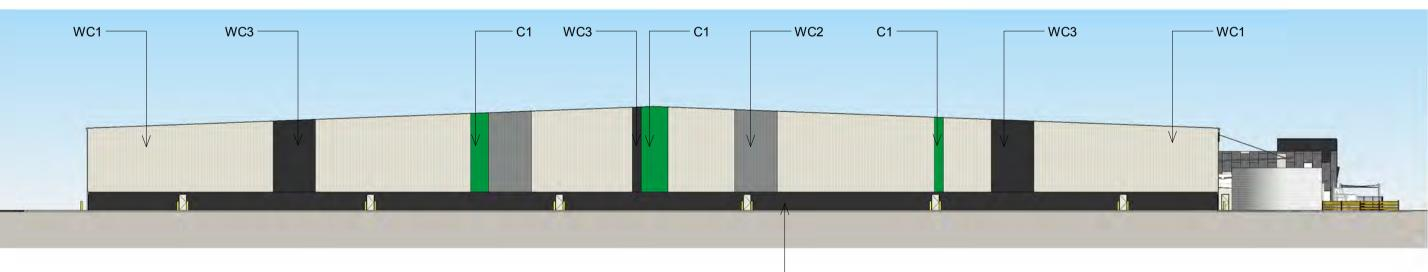


WAREHOUSE 6 - EXTERNAL FINISHES EAST



PC1

WAREHOUSE 6 - EXTERNAL FINISHES SOUTH 1:500



WAREHOUSE 6 - EXTERNAL FINISHES WEST 1:500 1307



VERTICAL METAL SHEETING


"LIGHT GREY"



MOOREBANK AVENUE, MOOREBANK, NSW









WAREHOUSE ID TENANT SIGNAGE

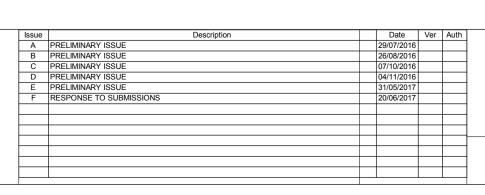
NOTES:

1. ALL LEVELS AND EXTENTS ARE INDICATIVE & SHOULD BE READ IN CONJUNCTION WITH CIVIL ENG. DWGS FOR FINAL LEVELS OF ALL EARTH WORKS AND EXCAVATION.

2. ALL SERVICES RELOCATION TO BE CONFIRMED BY ENG.

3. ALL SPECIFIED MATERIALS/COLOURS ARE TO BE AS SPECIFIED OR OF SIMILAR REPRESENTATION AND PERFORMANCE BACKLIT ILLUMINATED

This drawing and design is subject to Reid Campbell (NSW) Pty Ltd copyright and may not be reproduced without prior written consent. Contractor to verify all dimensions on site before commencing work. Report all discrepancies to project manager prior to construction. Figured dimensions to be taken in preference to scaled drawings. All work is to conform to relevant Australian Standards and other Codes as applicable, together with other Authorities' requirements and regulations.



MOOREBANK PRECINCT EAST STAGE 2







Fax: 61 02 9954 4946 Web: www.reidcampbell.com


AREA C WAREHOUSE 6 EXTERNAL FINISHES

SIGNAGE

	I LEGEI I		.02
Drawn	Checked	Print Date	Scale @ A1
MF	SK	20/06/2017	As indicated
Project N	lumber	Document Number	Issue
11512	23	SSS2-RCG-AR-DWG-1	1307
Drawing	Number		
11	5123	3_A_SSD_1	1307

WAREHOUSE

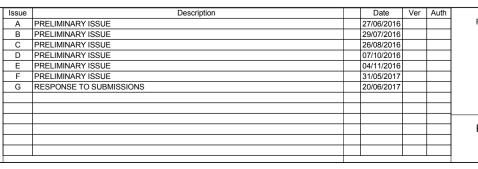
AREA C WAREHOUSE 7 FLOOR PLAN





North
2

This drawing and design is subject to Reid Campbell (NSW) Pty Ltd copyright and may not be reproduced without prior written consent. Contractor to verify all dimensions on site before commencing work. Report all discrepancies to project manager prior to construction. Figured dimensions to be taken in preference to scaled drawings. All work is to conform to relevant Australian Standards and other Codes as applicable, together with other Authorities' requirements and regulations.



MOOREBANK PRECINCT EAST STAGE 2

MOOREBANK AVENUE, MOOREBANK, NSW





Architect

REID CAMPBELL

Architecture, Interiors, Planning

ACN 002 033 801 ABN 28 317 605 875

Level 15, 124 Walker Street

North Sydney NSW 2060 Australia

Tel: 61 02 9954 5011 Email: sydney@reidcampbell.com

Fax: 61 02 9954 4946 Web: www.reidcampbell.com

Drawn	Checked	Print Date	Scal	e @ A1
MF	SK	20/06/2017	As inc	dicated
Project N		Document Number SSS2- RCG-AR-DWG-1	308	G Issue
Drawing	Number			
11:	5123	3_A_SSD_1	30	8

NOTES:

1. ALL LEVELS AND EXTENTS ARE INDICATIVE & SHOULD BE READ IN

CONJUNCTION WITH CIVIL ENG. DWGS FOR FINAL LEVELS OF ALL EARTH WORKS AND EXCAVATION.

2. ALL SERVICES RELOCATION TO BE

ROLLER SHUTTER DOOR

ON SITE DETENTION

DOWN PIPE

LEGEND:

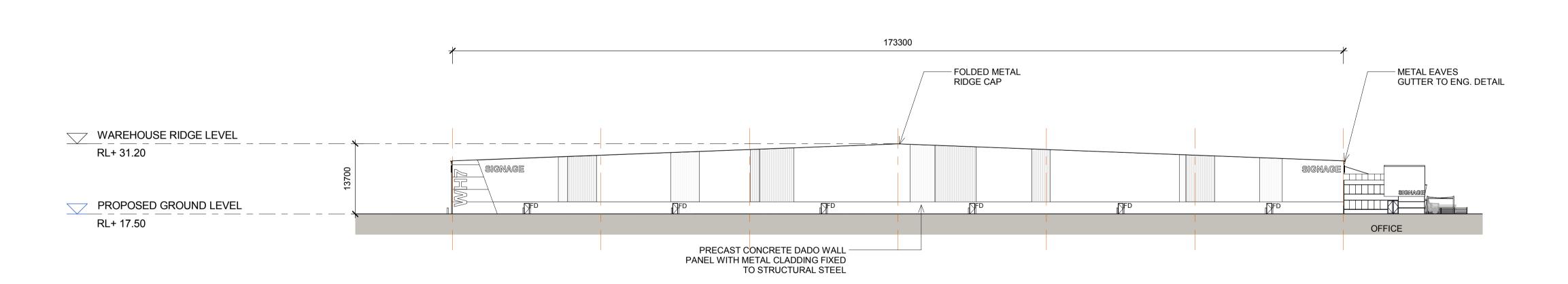
CAMPBELL AREA C WAREHOUSE 7 FLOOR PLAN

AREA C WAREHOUSE 7 ELEVATIONS 1

141000 STEEL FRAMED CANTILEVERED TRANSLUCENT PROFILED -METAL PROFILED -AWNING WITH METAL ROOF SHEETING **ROOF SHEETING ROOF SHEETING** WAREHOUSE RIDGE LEVEL RL+ 31.20 PROPOSED GROUND LEVEL RL+ 17.50 OFFICE SERVICES PRECAST CONCRETE DADO WALL PANEL WITH METAL CLADDING FIXED TO STRUCTURAL STEEL

WAREHOUSE 7 - NORTH ELEVATION

1:500



WAREHOUSE 7 - EAST ELEVATION

LEGEND: FIRE DOOR ROLLER SHUTTER DOOR DOWN PIPE

WAREHOUSE

NOTES:
1. ALL LEVELS AND EXTENTS ARE INDICATIVE & SHOULD BE READ IN CONJUNCTION WITH CIVIL ENG. DWGS FOR FINAL LEVELS OF ALL EARTH WORKS AND EXCAVATION.

2. ALL SERVICES RELOCATION TO BE CONFIRMED BY ENG.

This drawing and design is subject to Reid Campbell (NSW) Pty Ltd copyright and may not be reproduced without prior written consent. Contractor to verify all dimensions on site before commencing work. Report all discrepancies to project manager prior to construction. Figured dimensions to be taken in preference to scaled drawings. All work is to conform to relevant Australian Standards and other Codes as applicable, together with other Authorities' requirements and regulations.

A PRELIMINARY ISSUE PRELIMINARY ISSUE PRELIMINARY ISSUE RESPONSE TO SUBMISSIONS

MOOREBANK PRECINCT EAST STAGE 2

MOOREBANK AVENUE, MOOREBANK, NSW



TACTICAL GROUP

Architecture, Interiors, Planning ACN 002 033 801 ABN 28 317 605 875 Level 15, 124 Walker Street North Sydney NSW 2060 Australia Tel: 61 02 9954 5011 Email: sydney@reidcampbell.com Fax: 61 02 9954 4946 Web: www.reidcampbell.com

AREA C WAREHOUSE 7 ELEVATIONS 1

	Drawn	Checked	Print Date	Scale @ A1
_	MF	SK	20/06/2017	As indicated
1	Project N	lumber	Document Number	Issue
	11512	23	SSS2-RCG-AR-DWG-	1309
	Drawing	Number		
	11	5123	3_A_SSD_^	1309

AREA C WAREHOUSE 7 ELEVATIONS 2

141025 METAL PROFILED -TRANSLUCENT PROFILED -METAL EAVES **ROOF SHEETING** ROOF SHEETING **GUTTER TO ENG. DETAIL** WAREHOUSE RIDGE LEVEL RL+ 31.20 PROPOSED GROUND LEVEL RL+ 17.50 PRECAST CONCRETE DADO WALL PANEL WITH METAL CLADDING FIXED TO STRUCTURAL STEEL

> WAREHOUSE 7 - SOUTH ELEVATION 1:500

173285 METAL EAVES -FOLDED METAL -GUTTER TO ENG. DETAIL RIDGE CAP WAREHOUSE RIDGE LEVEL RL+ 31.20 PROPOSED GROUND LEVEL RL+ 17.50 SERVICES PRECAST CONCRETE DADO WALL PANEL WITH METAL CLADDING FIXED TO STRUCTURAL STEEL

WAREHOUSE 7 - WEST ELEVATION

LEGEND: FIRE DOOR ROLLER SHUTTER DOOR DOWN PIPE

WAREHOUSE

NOTES:

1. ALL LEVELS AND EXTENTS ARE INDICATIVE & SHOULD BE READ IN CONJUNCTION WITH CIVIL ENG. DWGS FOR FINAL LEVELS OF ALL EARTH WORKS AND EXCAVATION.

2. ALL SERVICES RELOCATION TO BE CONFIRMED BY ENG.

This drawing and design is subject to Reid Campbell (NSW) Pty Ltd copyright and may not be reproduced without prior written consent. Contractor to verify all dimensions on site before commencing work. Report all discrepancies to project manager prior to construction. Figured dimensions to be taken in preference to scaled drawings. All work is to conform to relevant Australian Standards and other Codes as applicable, together with other Authorities' requirements and regulations.

A PRELIMINARY ISSUE PRELIMINARY ISSUE PRELIMINARY ISSUE RESPONSE TO SUBMISSIONS

MOOREBANK PRECINCT EAST STAGE 2

MOOREBANK AVENUE, MOOREBANK, NSW



TACTICAL GROUP

Architecture, Interiors, Planning ACN 002 033 801 ABN 28 317 605 875 Level 15, 124 Walker Street North Sydney NSW 2060 Australia Tel: 61 02 9954 5011 Email: sydney@reidcampbell.com

Fax: 61 02 9954 4946 Web: www.reidcampbell.com

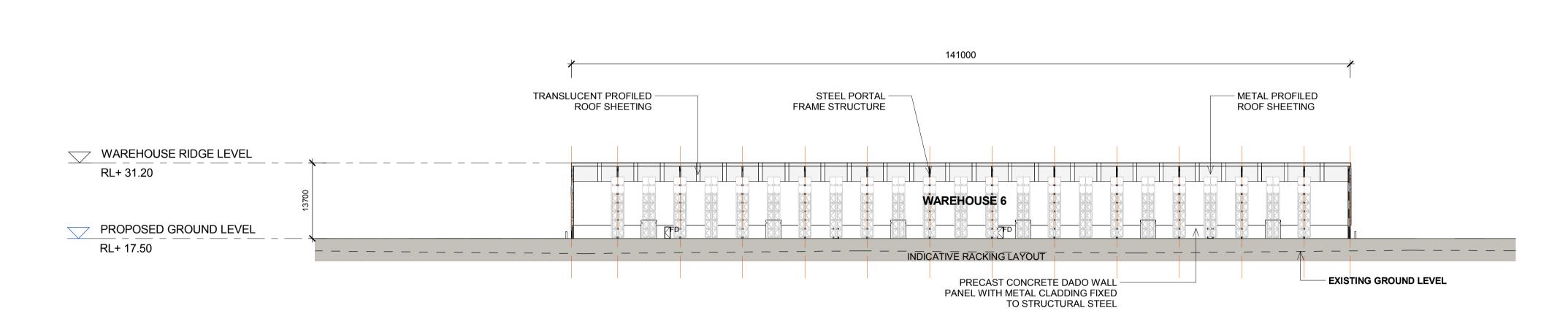
AREA C WAREHOUSE 7 ELEVATIONS 2

Drawn	Checked	Print Date	Scale @ A1			
MF	SK	20/06/2017	As indicated			
Project N	Number	Document Number	Issue			
1151	23	SSS2-RCG-AR-DWG-	1310			
Drawing	Number					
115123_A_SSD_1310						

ARE

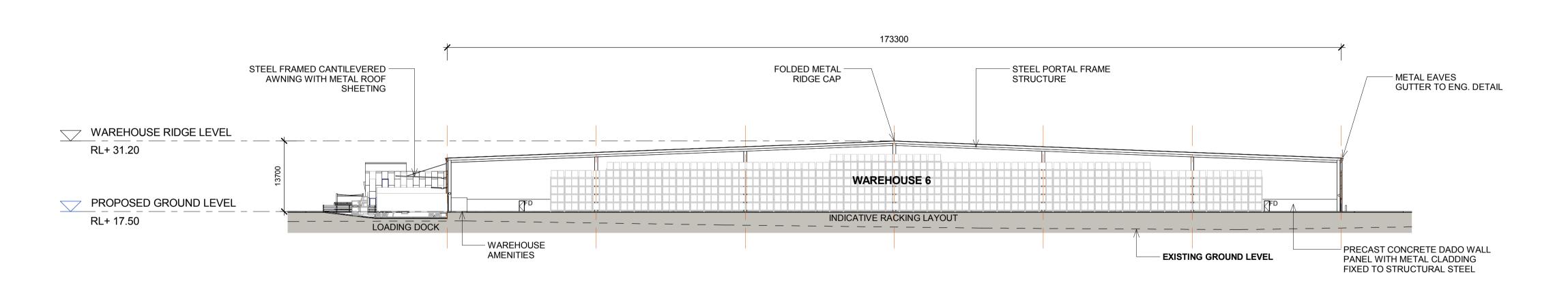
AREA C WAREHOUSE 7 SECTIONS

WAREHOUSE WAREHOUSE



WAREHOUSE 7 - SECTION A

1:500



WAREHOUSE 7 - SECTION B

1:500

North

This drawing and design is subject to Reid Campbell (NSW) Pty Ltd copyright and may not be reproduced without prior written consent. Contractor to verify all dimensions on site before commencing work. Report all discrepancies to project manager prior to construction. Figured dimensions to be taken in preference to scaled drawings. All work is to conform to relevant Australian Standards and other Codes as applicable, together with

regulations.

other Authorities' requirements and

MOOREBANK PRECINCT EAST STAGE 2

MOOREBANK AVENUE, MOOREBANK, NSW



Project Manager

TACTICAL

GROUP

Architect

REIDCAMPBELL

Architecture, Interiors, Planning

ACN 002 033 801 ABN 28 317 605 875

Level 15, 124 Walker Street

North Sydney NSW 2060 Australia

Tel: 61 02 9954 5011 Email: sydney@reidcampbell.com

Fax: 61 02 9954 4946 Web: www.reidcampbell.com

AREA C WAREHOUSE 7 SECTIONS

WORKS
2. ALL SERVICES RELOCATION TO BE CONFIRMED BY ENG.

Drawn Checked Print Date Scale @ A1
MF SK 20/06/2017 As indicated

Project Number Document Number Issue
115123 SSS2-RCG-AR-DWG-1311 F

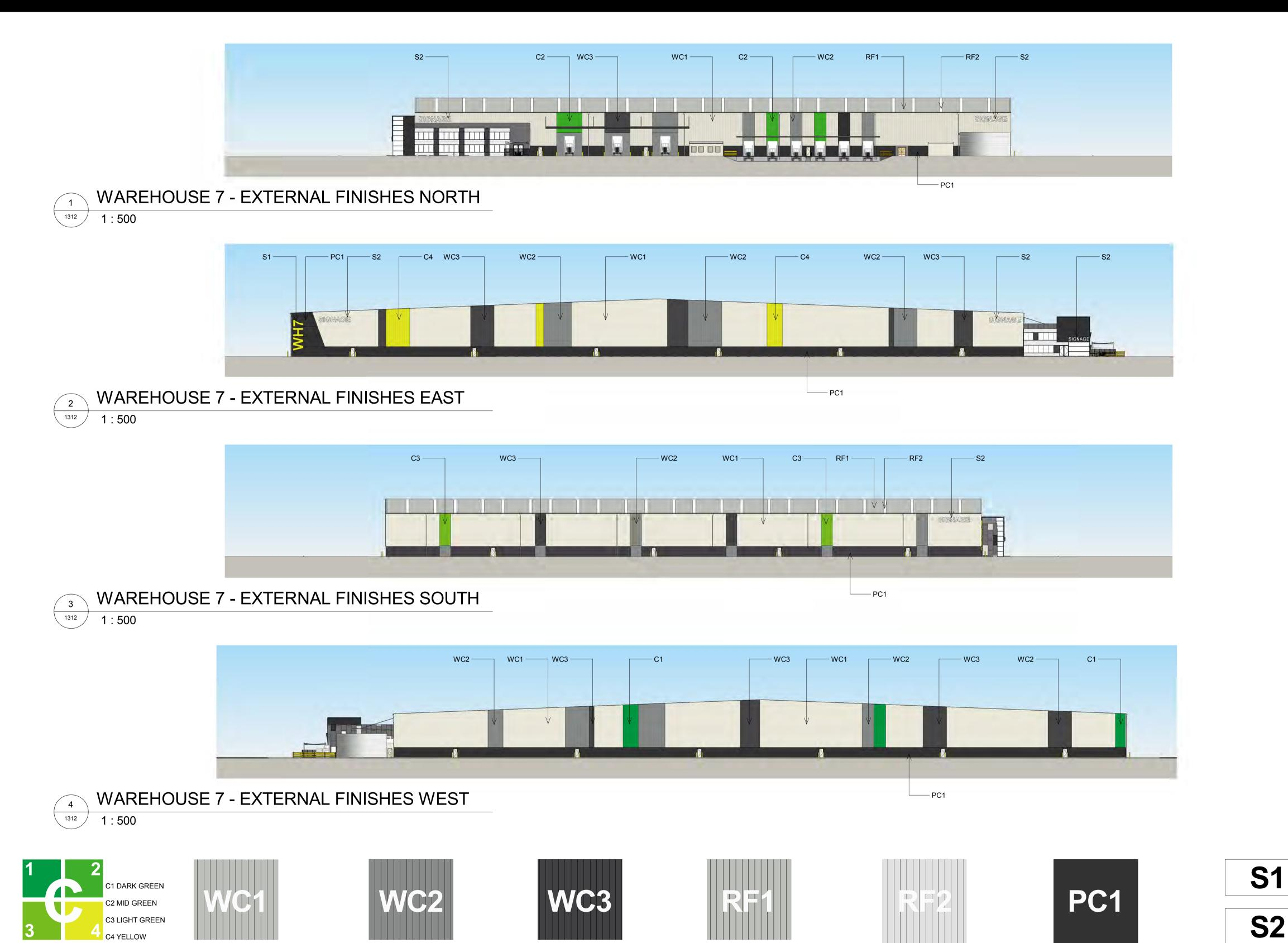
Drawing Number

115123 A SSD 1311

NOTES:

1. ALL LEVELS ARE INDICATIVE & SHOULD BE READ IN CONJUNCTION WITH CIVIL ENG. DWGS FOR FINAL LEVELS OF ALL EARTH

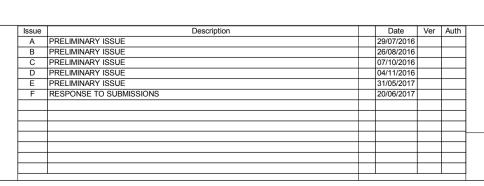
AREA C WAREHOUSE 7 EXTERNAL FINISHES



This drawing and design is subject to Reid Campbell (NSW) Pty Ltd copyright and may not be reproduced without prior written consent. Contractor to verify all dimensions on site before commencing work. Report all discrepancies to project manager prior to construction. Figured dimensions to be taken in preference to scaled drawings. All work is to conform to relevant Australian Standards and other Codes as applicable, together with other Authorities' requirements and regulations.

PRIMARY COLOUR

SYSTEM



VERTICAL METAL SHEETING

"LIGHT GREY"

MOOREBANK PRECINCT EAST STAGE 2

VERTICAL METAL SHEETING

"WINDSPRAY"

MOOREBANK AVENUE, MOOREBANK, NSW



METAL PROFILED ROOF

SHEETING

"SHALE GREY"

VERTICAL METAL SHEETING

"DARK GREY"

TACTICAL GROUP

TRANSLUCENT SHEETING

Architecture, Interiors, Planning ACN 002 033 801 ABN 28 317 605 875 Level 15, 124 Walker Street North Sydney NSW 2060 Australia

Fax: 61 02 9954 4946 Web: www.reidcampbell.com

PRECAST PANEL

"MONUMENT"

AREA C WAREHOUSE 7 EXTERNAL FINISHES

SIGNAGE

BACKLIT ILLUMINATED

WAREHOUSE ID

TENANT SIGNAGE

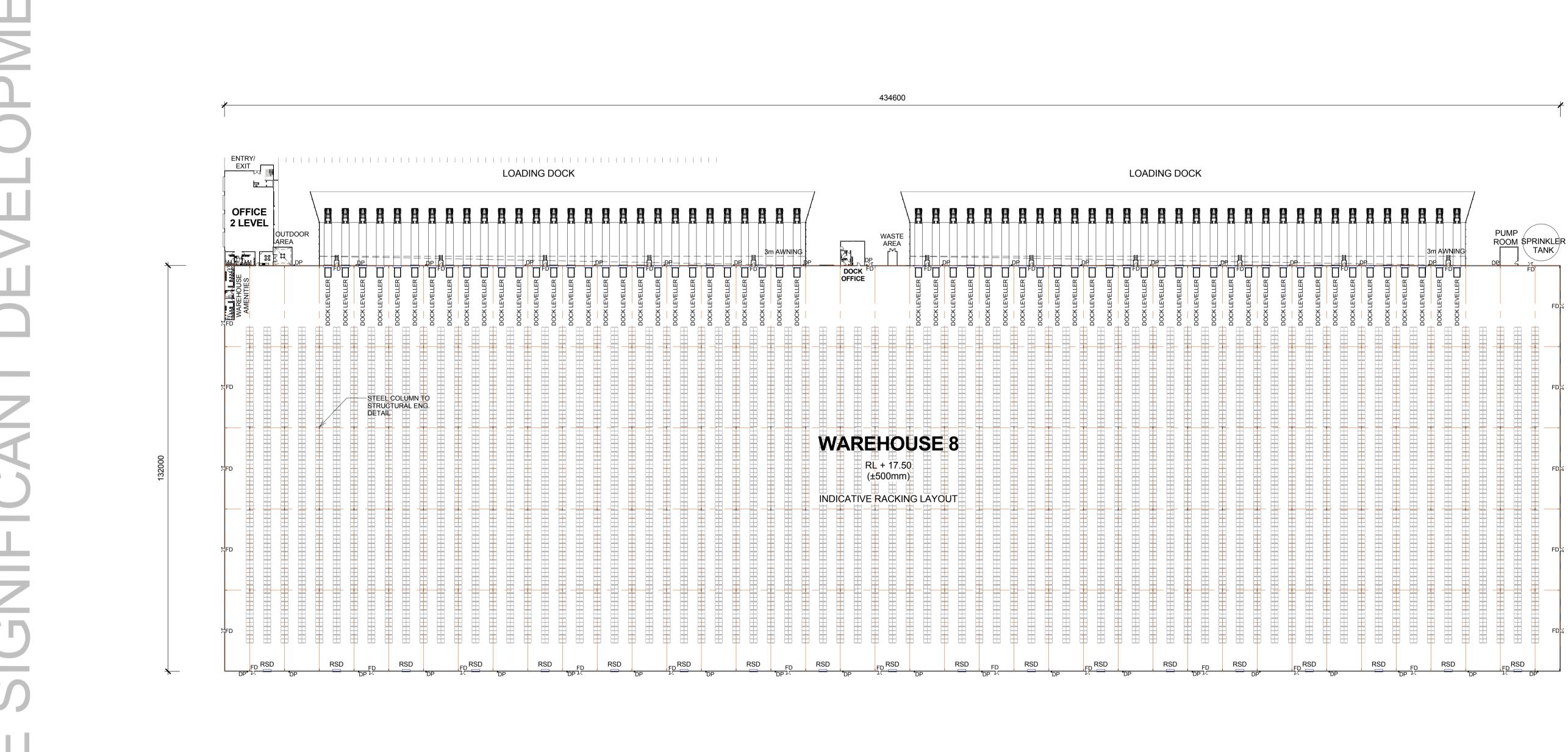
NO	TES:		
1. /	ALL LEVE	LS AND EXTENTS	ARE INDICATIVE &
SH	OULD BE	READ IN CONJU	NCTION WITH CIVIL
EN	G. DWGS	FOR FINAL LEVE	LS OF ALL EARTH
WC	ORKS ANI	D EXCAVATION.	
2 . <i>F</i>	ALL SERV	ICES RELOCATIO	ON TO BE
CO	NFIRMED	BY ENG.	
3. <i>F</i>	ALL SPEC	IFIED MATERIALS	S/COLOURS ARE TO
BE	AS SPEC	DIFIED OR OF SIM	ILAR
RE	PRESEN	TATION AND PER	FORMANCE
Drawn	Checked	Print Date	Scale @ A1
	014	00/00/00/	

WAREHOUSE

MF SK 20/06/2017 As indicated Project Number SSS2-RCG-AR-DWG-1312 115123 115123_A_SSD_1312

Tel: 61 02 9954 5011 Email: sydney@reidcampbell.com

AREA C WAREHOUSE 8 FLOOR PLAN





RSD ROLLER SHUTTER DOOR
DP DOWN PIPE
OSD ON SITE DETENTION
FD FIRE DOOR

NOTES:
1. ALL LEVELS AND EXTENTS ARE INDICATIVE & SHOULD BE READ IN

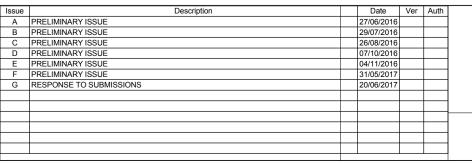
NOTES:

1. ALL LEVELS AND EXTENTS ARE INDICATIVE & SHOULD BE READ IN CONJUNCTION WITH CIVIL ENG. DWGS FOR FINAL LEVELS OF ALL EARTH WORKS AND EXCAVATION.

2. ALL SERVICES RELOCATION TO BE CONFIRMED BY ENG.

Z

This drawing and design is subject to Reid Campbell (NSW) Pty Ltd copyright and may not be reproduced without prior written consent. Contractor to verify all dimensions on site before commencing work. Report all discrepancies to project manager prior to construction. Figured dimensions to be taken in preference to scaled drawings. All work is to conform to relevant Australian Standards and other Codes as applicable, together with other Authorities' requirements and regulations.



MOOREBANK PRECINCT EAST STAGE 2

MOOREBANK AVENUE, MOOREBANK, NSW





Architect

REIDCAMPBELL

Architecture, Interiors, Planning

ACN 002 033 801 ABN 28 317 605 875

Level 15, 124 Walker Street

North Sydney NSW 2060 Australia

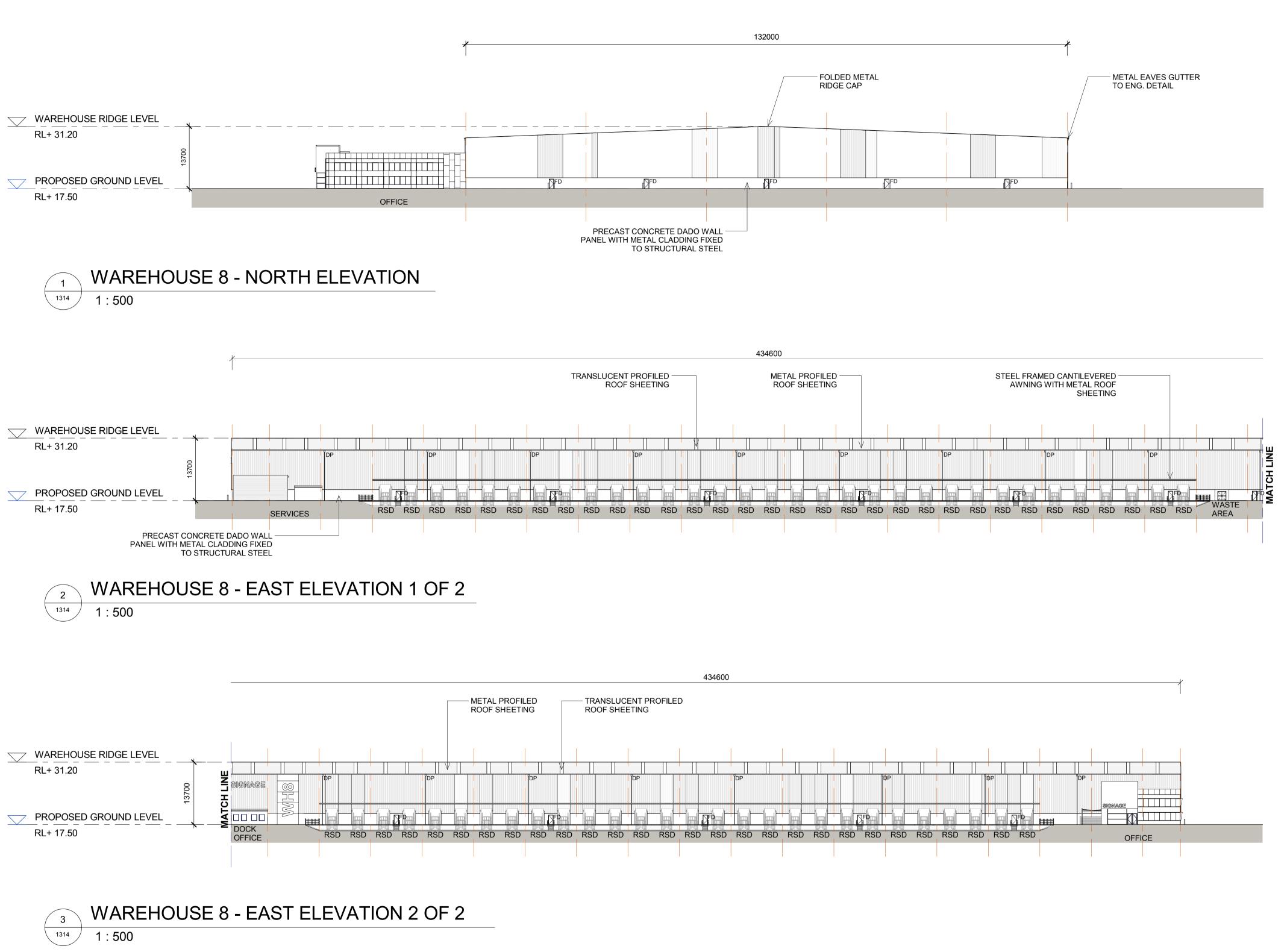
Tel: 61 02 9954 5011 Email: sydney@reidcampbell.com

Fax: 61 02 9954 4946 Web: www.reidcampbell.com

AREA C WAREHOUSE 8 FLOOR PLAN

Drawn	Checked	Print Date	Scale @ A1
MF	SK	20/06/2017	As indicated
Project N	lumber	Document Number	Issue
11512	23	SSS2- RCG-AR-DWG-13	³¹³ G
Drawing	Number		
11	5123	3_A_SSD_1	313

AREA C WAREHOUSE 8 ELEVATION 1



NOTES:
1. ALL LEVELS AND EXTENTS ARE INDICATIVE & SHOULD BE READ IN CONJUNCTION WITH CIVIL ENG. DWGS FOR FINAL LEVELS OF ALL EARTH WORKS AND 2. ALL SERVICES RELOCATION TO BE

FIRE DOOR

DOWN PIPE

ROLLER SHUTTER DOOR

WAREHOUSE

This drawing and design is subject to Reid Campbell (NSW) Pty Ltd copyright and may not be reproduced without prior written consent. Contractor to verify all dimensions on site before commencing work. Report all discrepancies to project manager prior to construction. Figured dimensions to be taken in preference to scaled drawings. All work is to conform to relevant Australian Standards and other Codes as applicable, together with other Authorities' requirements and

regulations.

A PRELIMINARY ISSUE PRELIMINARY ISSUE PRELIMINARY ISSUE RESPONSE TO SUBMISSIONS

MOOREBANK PRECINCT EAST STAGE 2

MOOREBANK AVENUE, MOOREBANK, NSW



TACTICAL

Architecture, Interiors, Planning ACN 002 033 801 ABN 28 317 605 875 Level 15, 124 Walker Street North Sydney NSW 2060 Australia Tel: 61 02 9954 5011 Email: sydney@reidcampbell.com

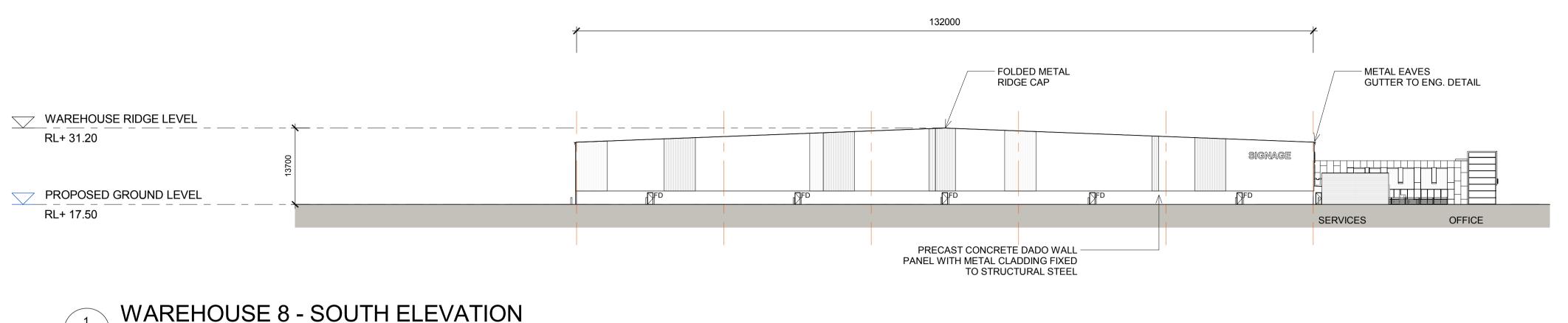
Fax: 61 02 9954 4946 Web: www.reidcampbell.com

AREA C WAREHOUSE 8 ELEVATION 1

		2.12.13.		
Drawn	Checked	Print Date	Scal	e @ A1
MF	SK	20/06/2017	As in	dicated
Project N	lumber	Document Number		Issue
11512	23	SSS2-RCG-AR-DWG-	1314	F
Drawing	Number			
11:	5123	3_A_SSD_^	131	4

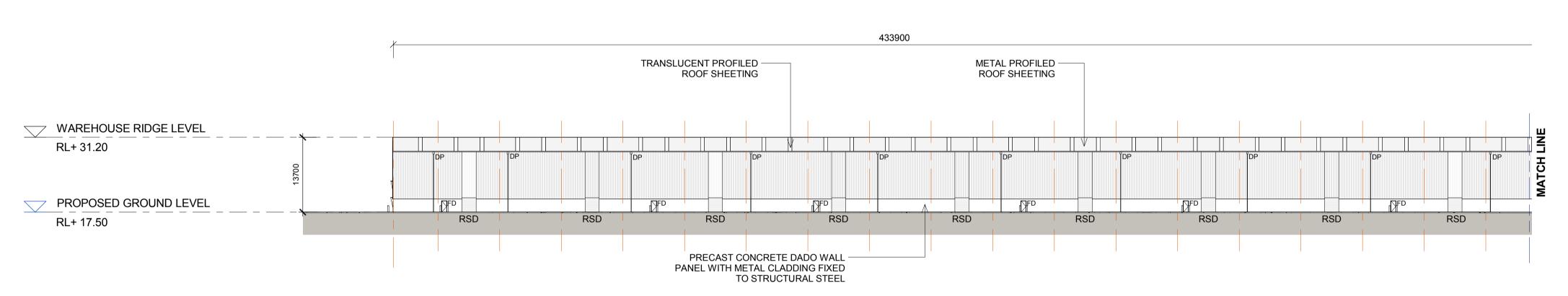
LEGEND:

AREA C WAREHOUSE 8 ELEVATION 2

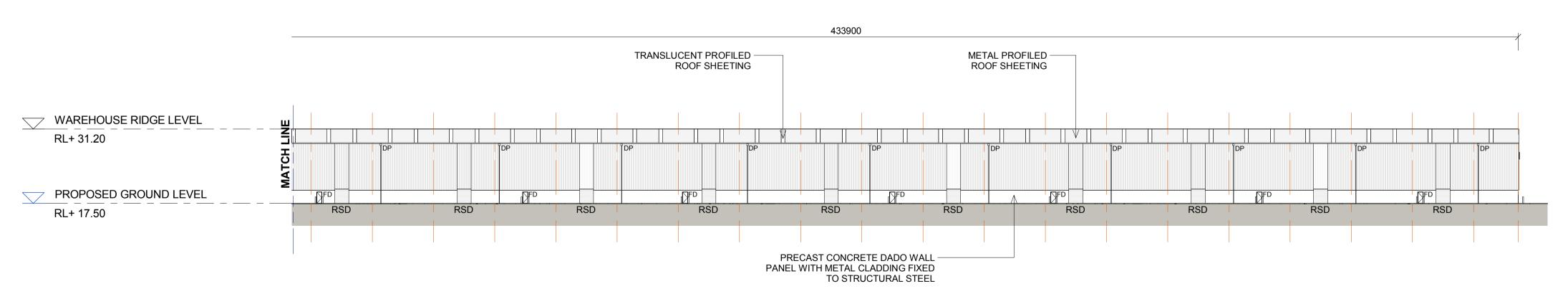


WAREHOUSE





WAREHOUSE 8 - WEST ELEVATION 1 OF 2 1315 1:500



WAREHOUSE 8 - WEST ELEVATION 2 OF 2 1:500

LEGEND: FIRE DOOR ROLLER SHUTTER DOOR DOWN PIPE

NOTES:

1. ALL LEVELS AND EXTENTS ARE INDICATIVE & SHOULD BE READ IN CONJUNCTION WITH CIVIL ENG. DWGS FOR FINAL LEVELS OF ALL EARTH WORKS AND EXCAVATION.

2. ALL SERVICES RELOCATION TO BE

North	
N/A	This drawing and design is subject to Reid Campbell (NSW) Pty Ltd copyright and may not be reproduced without prior written consent. Contractor to verify all dimensions on site before commencing work. Report all discrepancies to project manager prior to construction. Figured dimensions to be taken in preference to scaled drawings. All work is to conform to relevant Australian Standards and other Codes as applicable, together with other Authorities' requirements and regulations.

Issue	Description	Date	Ver	Auth
Α	PRELIMINARY ISSUE	29/07/2016		
В	PRELIMINARY ISSUE	26/08/2016		
С	PRELIMINARY ISSUE	07/10/2016		
D	PRELIMINARY ISSUE	04/11/2016		
Е	PRELIMINARY ISSUE	31/05/2017		
F	RESPONSE TO SUBMISSIONS	20/06/2017		



MOOREBANK AVENUE, MOOREBANK, NSW





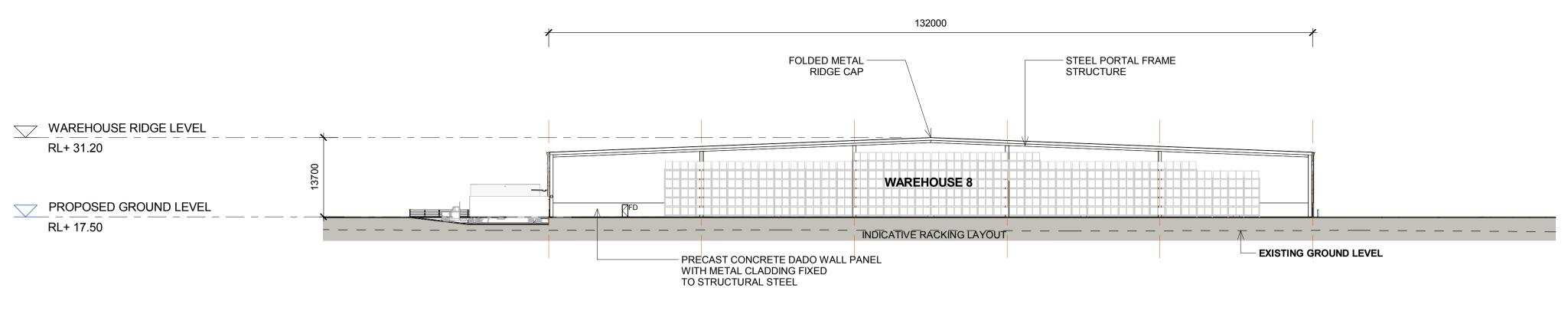
Architect
REIDCAMPBELL
Architecture, Interiors, Planning ACN 002 033 801 ABN 28 317 605 875
Level 15, 124 Walker Street North Sydney NSW 2060 Australia
Tel: 61 02 9954 5011 Email: sydney@reidcampbell.com

Fax: 61 02 9954 4946 Web: www.reidcampbell.com

AREA C WAREHOUSE 8 ELEVATION 2

Drawn	Checked	Print Date	Scale @ A1
MF	SK	20/06/2017	As indicated
Project N	lumber	Document Number	Issue
11512	23	SSS2-RCG-AR-DWG-1	315 F
Drawing	Number		
11	5123	3_A_SSD_1	315

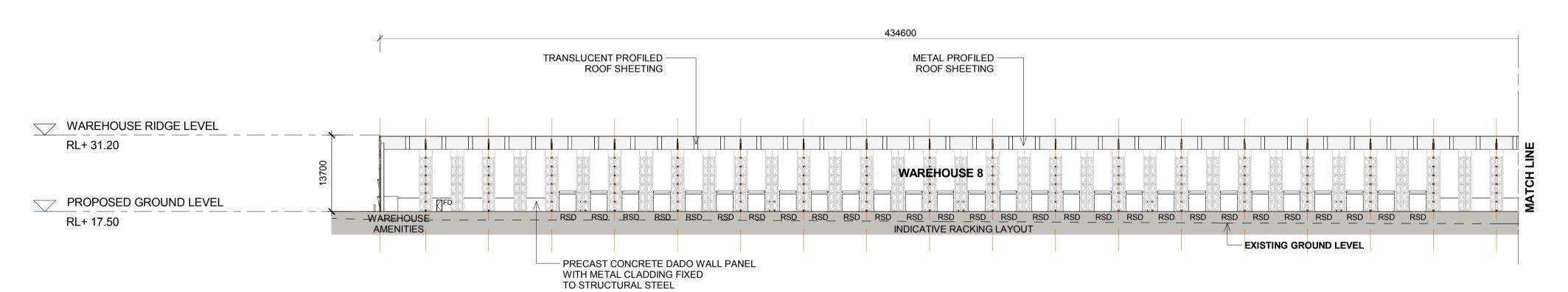
AREA C WAREHOUSE 8 SECTIONS



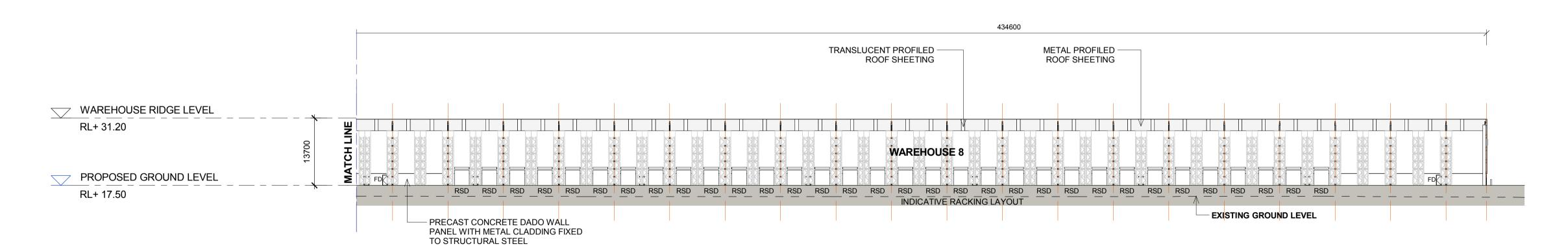
WAREHOUSE WAREHOUSE

WAREHOUSE 8 - SECTION A

1:500



WAREHOUSE 8 - SECTION B - 1 OF 2



WAREHOUSE 8 - SECTION B - 2 OF 2

1:500

North

This drawing and design is subject to Reid Campbell (NSW) Pty Ltd copyright and may not be reproduced without prior written consent. Contractor to verify all dimensions on site before commencing work. Report all discrepancies to project manager prior to construction. Figured dimensions to be taken in preference to scaled drawings. All work is to conform to relevant Australian Standards and other Codes as applicable, together with other Authorities' requirements and regulations.

MOOREBANK PRECINCT EAST STAGE 2

MOOREBANK AVENUE, MOOREBANK, NSW



TACTICAL GROUP

REIDCAMPBELL
Architecture, Interiors, Planning
ACN 002 033 801 ABN 28 317 605 875
Level 15, 124 Walker Street
North Sydney NSW 2060 Australia
Tel: 61 02 9954 5011 Email: sydney@reidcampbell.com

Fax: 61 02 9954 4946 Web: www.reidcampbell.com

AREA C WAREHOUSE 8 SECTIONS

Drawn Checked Print Date Scale @ A1

MF SK 20/06/2017 As indicated

Project Number Document Number Issue

115123 SSS2-RCG-AR-DWG-1316 F

Drawing Number

115123_A_SSD_1316

NOTES:

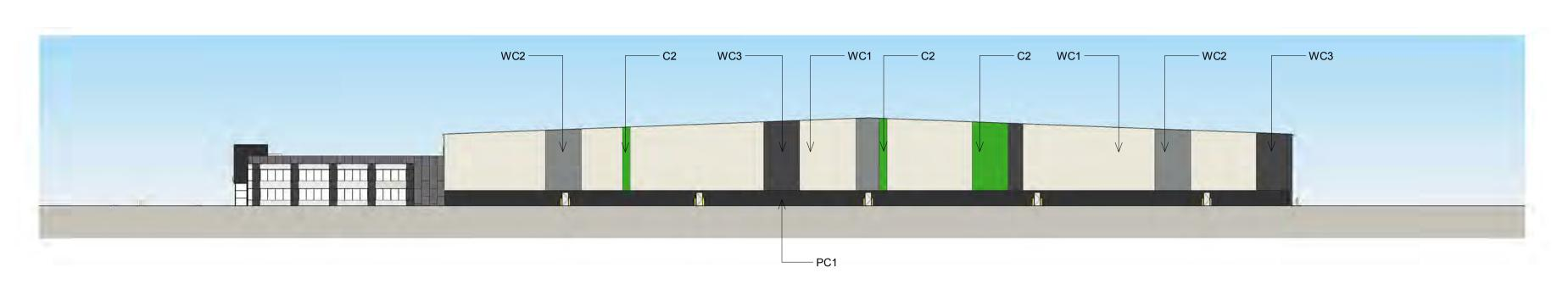
1. ALL LEVELS ARE INDICATIVE & SHOULD BE READ IN CONJUNCTION WITH CIVIL ENG. DWGS FOR FINAL LEVELS OF ALL EARTH WORKS

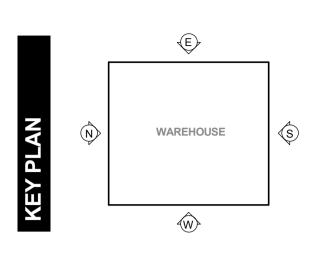
2. ALL SERVICES RELOCATION TO BE CONFIRMED BY ENG.

Drawn Checked Print Date Scale @ A1

MF SK 20/06/2017 As indicated

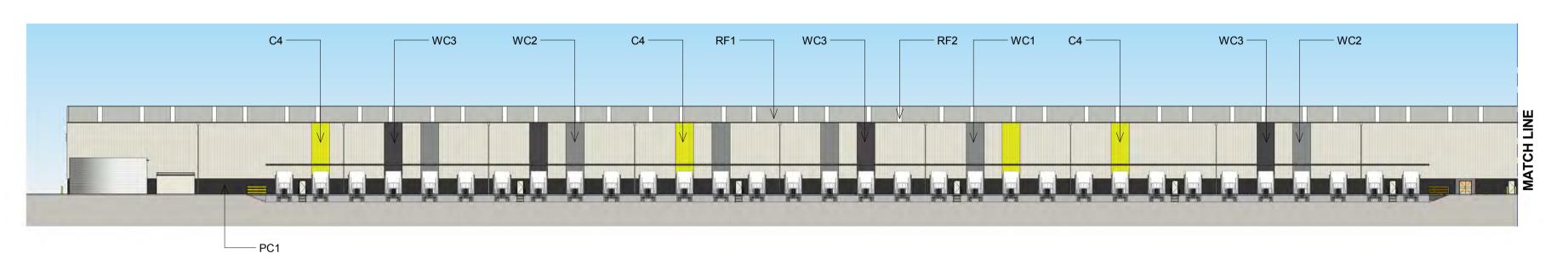
AREA C WAREHOUSE 8 EXTERNAL FINISHES 1



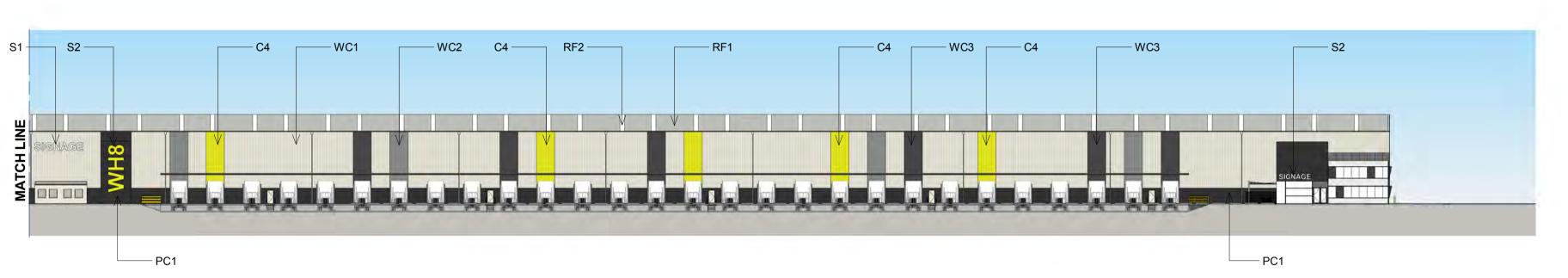


WAREHOUSE 8 - EXTERNAL FINISHES NORTH

1:500



WAREHOUSE 8 - EXTERNAL FINISHES EAST 1 OF 2



WAREHOUSE 8 - EXTERNAL FINISHES EAST 2 OF 2

1:500






"LIGHT GREY"



MOOREBANK AVENUE, MOOREBANK, NSW











NOTES:

1. ALL LEVELS AND EXTENTS ARE INDICATIVE & SHOULD BE READ IN CONJUNCTION WITH CIVIL ENG. DWGS FOR FINAL LEVELS OF ALL EARTH WORKS AND EXCAVATION.

2. ALL SERVICES RELOCATION TO BE CONFIRMED BY ENG.

3. ALL SPECIFIED MATERIALS/COLOURS ARE TO BE AS SPECIFIED OR OF SIMILAR REPRESENTATION AND PERFORMANCE

North

This drawing and design is subject to Reid Campbell (NSW) Pty Ltd copyright and may not be reproduced without prior written consent. Contractor to verify all dimensions on site before commencing work. Report all discrepancies to project manager prior to construction. Figured dimensions to be taken in preference to scaled drawings. All work is to conform to relevant Australian Standards and other Codes as applicable, together with other Authorities' requirements and

Issue	Description	Date	Ver	Auth
Α	PRELIMINARY ISSUE	29/07/2016		
В	PRELIMINARY ISSUE	26/08/2016		
С	PRELIMINARY ISSUE	07/10/2016		
D	PRELIMINARY ISSUE	04/11/2016		
Е	PRELIMINARY ISSUE	31/05/2017		
F	RESPONSE TO SUBMISSIONS	20/06/2017		

MOOREBANK PRECINCT EAST STAGE 2





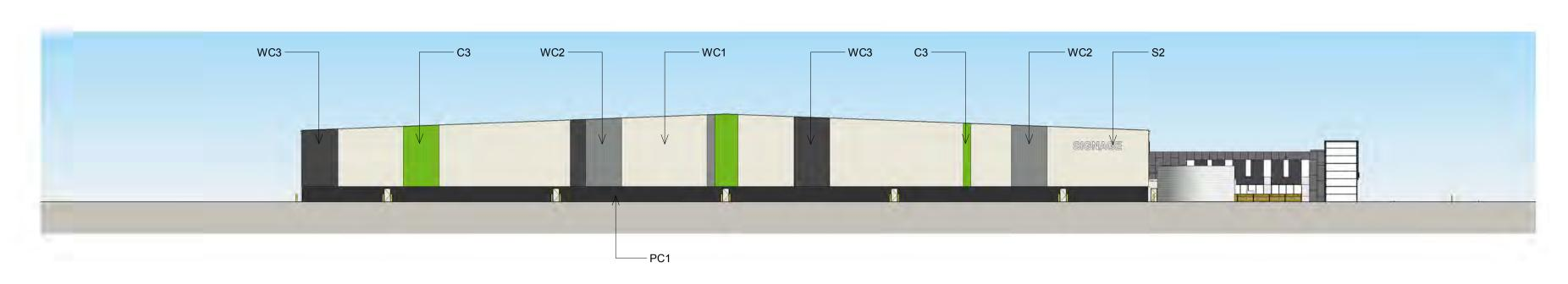


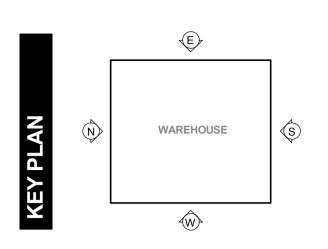
Fax: 61 02 9954 4946 Web: www.reidcampbell.com

AREA C WAREHOUSE 8 EXTERNAL FINISHES 1

KEI	RESEN	TATION AND PERFORMANT	UE .
Drawn	Checked	Print Date	Scale @ A1
MF	SK	20/06/2017	As indicated
Project N		Document Number	Issue
11512	23	SSS2-RCG-AR-DWG-1	317
Drawing	Number		
11	5123	3_A_SSD_1	317

AREA C WAREHOUSE 8 EXTERNAL FINISHES 2





WAREHOUSE 8 - EXTERNAL FINISHES SOUTH

1:500

WAREHOUSE 8 - EXTERNAL FINISHES WEST 1 OF 2

– WC3 WC2 – PC1

WAREHOUSE 8 - EXTERNAL FINISHES WEST 2 OF 2

1:500

1:500



to conform to relevant Australian Standards

regulations.

and other Codes as applicable, together with other Authorities' requirements and




"LIGHT GREY"



MOOREBANK AVENUE, MOOREBANK, NSW








Level 15, 124 Walker Street

North Sydney NSW 2060 Australia

Tel: 61 02 9954 5011 Email: sydney@reidcampbell.com

Fax: 61 02 9954 4946 Web: www.reidcampbell.com





SIGNAGE

A PRELIMINARY ISSUE This drawing and design is subject to Reid Campbell (NSW) Pty Ltd copyright and may PRELIMINARY ISSUE TACTICAL GROUP **MOOREBANK PRECINCT EAST AREA C WAREHOUSE 8 EXTERNAL** PRELIMINARY ISSUE consent. Contractor to verify all dimensions on site before commencing work. Report all **FINISHES 2 STAGE 2** Architecture, Interiors, Planning RESPONSE TO SUBMISSIONS discrepancies to project manager prior to ACN 002 033 801 ABN 28 317 605 875 construction. Figured dimensions to be taken in preference to scaled drawings. All work is

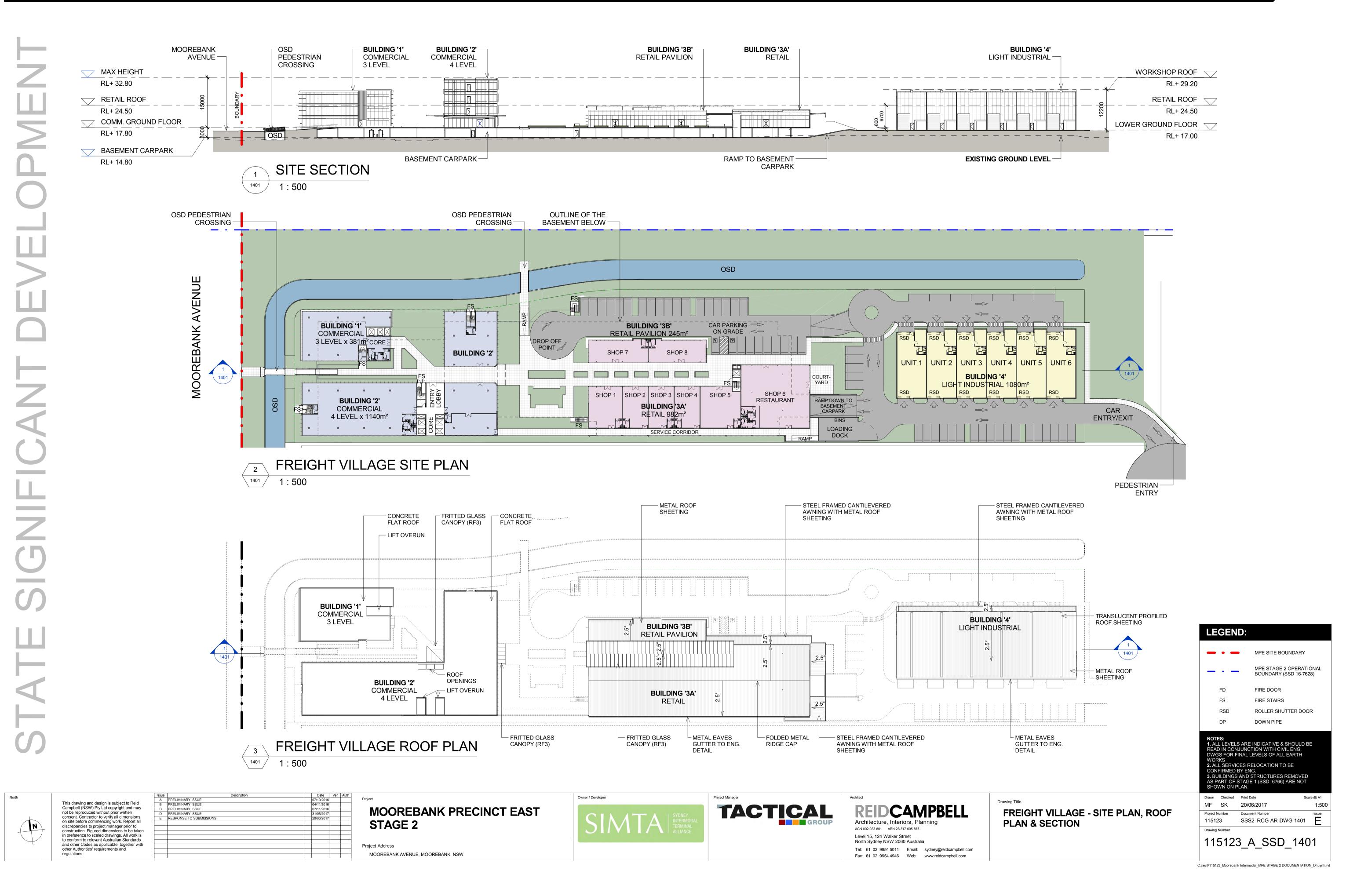
NOTES:

1. ALL LEVELS AND EXTENTS ARE INDICATIVE & SHOULD BE READ IN CONJUNCTION WITH CIVIL ENG. DWGS FOR FINAL LEVELS OF ALL EARTH WORKS AND EXCAVATION.

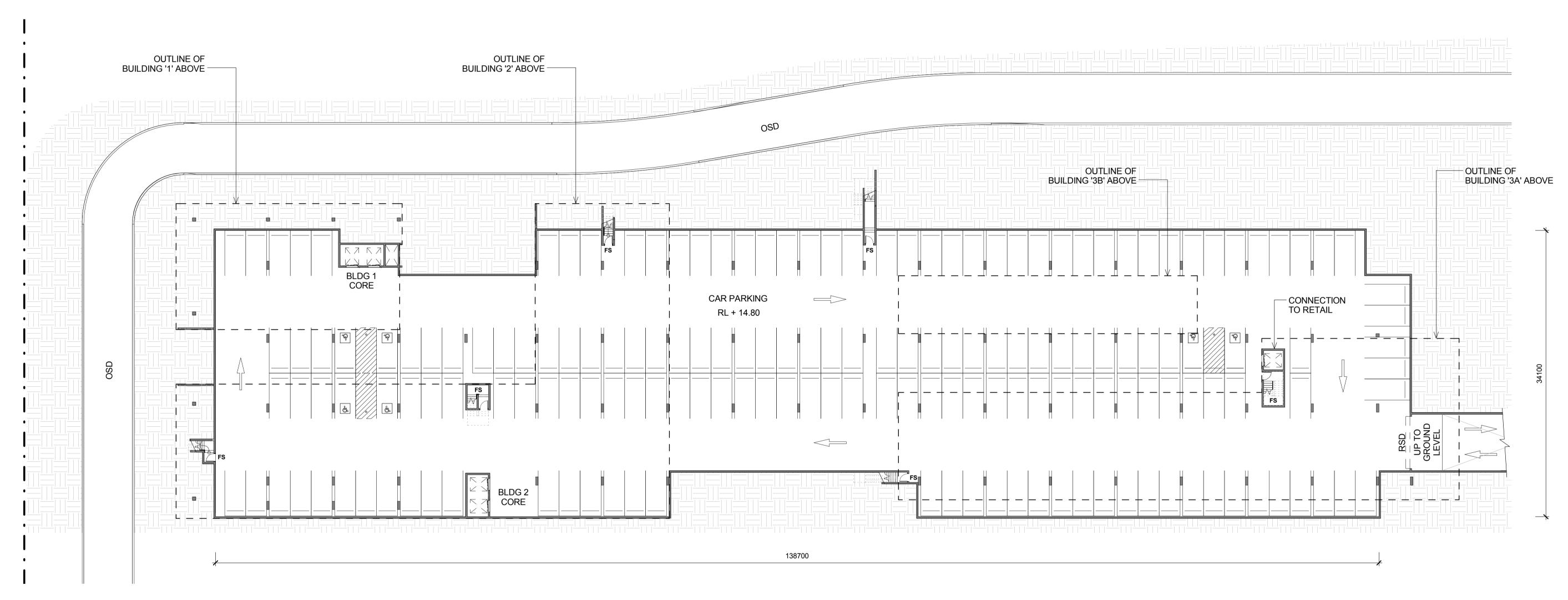
2. ALL SERVICES RELOCATION TO BE CONFIRMED BY ENG.

3. ALL SPECIFIED MATERIALS/COLOURS ARE TO BE AS SPECIFIED OR OF SIMILAR REPRESENTATION AND PERFORMANCE Drawn Checked Print Date MF SK 20/06/2017 As indicated Project Number SSS2-RCG-AR-DWG-1318 115123 115123_A_SSD_1318

FREIGHT VILLAGE - SITE PLAN, ROOF PLAN & SECTION



FREIGHT VILLAGE - BASEMENT CARPARK



FREIGHT VILLAGE - BASEMENT CARPARK

1: 250

FS FIRE STAIRS

RSD ROLLER SHUTTER DOOR

DP DOWN PIPE

OSD ON SITE DETENTION

NOTES:

1. ALL LEVELS AND EXTENTS ARE INDICATIVE & SHOULD BE READ IN CONJUNCTION WITH CIVIL ENG. DWGS FOR FINAL LEVELS OF ALL EARTH WORKS AND EXCAVATION.

2. ALL SERVICES RELOCATION TO BE

LEGEND:

CONFIRMED BY ENG.

- IN

This drawing and design is subject to Reid Campbell (NSW) Pty Ltd copyright and may not be reproduced without prior written consent. Contractor to verify all dimensions on site before commencing work. Report all discrepancies to project manager prior to construction. Figured dimensions to be taken in preference to scaled drawings. All work is to conform to relevant Australian Standards and other Codes as applicable, together with other Authorities' requirements and regulations.

MOOREBANK PRECINCT EAST STAGE 2

MOOREBANK AVENUE, MOOREBANK, NSW



TACTICAL

Architecture, Interiors, Planning
ACN 002 033 801 ABN 28 317 605 875
Level 15, 124 Walker Street
North Sydney NSW 2060 Australia
Tel: 61 02 9954 5011 Email: sydney@reidcampbell.com

Fax: 61 02 9954 4946 Web: www.reidcampbell.com

FREIGHT VILLAGE - BASEMENT CARPARK
 Drawn
 Checked
 Print Date
 Scale @ A1

 MF
 SK
 20/06/2017
 1:250

 Project Number
 Document Number
 Issue

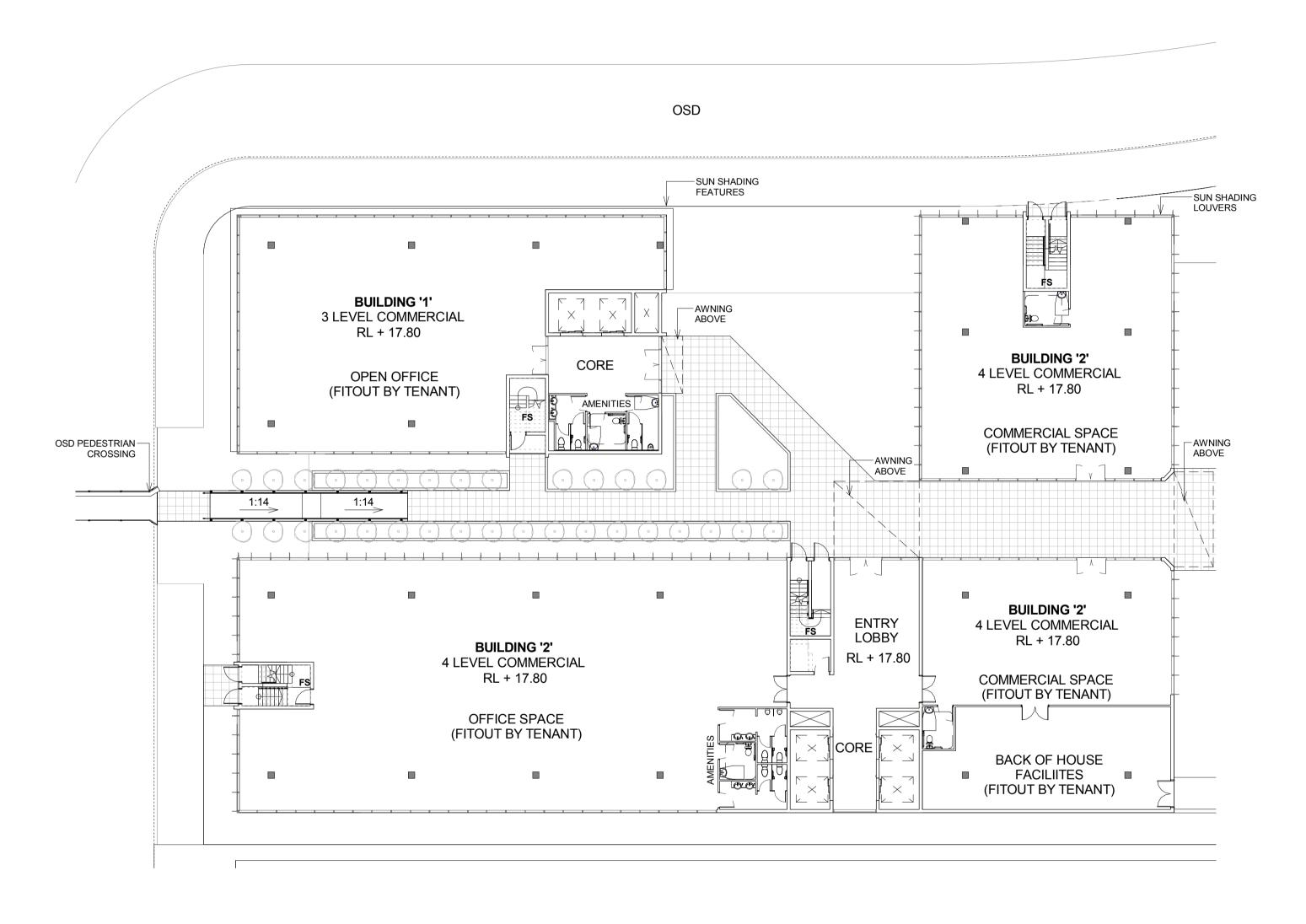
 115123
 SSS2-RCG-AR-DWG-1402
 D

 Drawing Number

 115123_A_SSD_1402

C:\revit\115123_Moorebank Intermodal_MPE STAGE 2 DOCUMENTATION_Dhuynh.rvt

FREIGHT VILLAGE - BLG 1&2 - FLOOR PLANS




FEATURES LOUVERS **BUILDING '1'** 3 LEVEL COMMERCIAL OVER GROUND OFFICE SPACE (FITOUT BY TENANT) **GLASS AWNING** OVER GROUND FLOOR — **BUILDING '2'** GLASS AWNING BALCONY OVER GROUND **FLOOR** (FITOUT BY TENANT) LOUNGE **BUILDING '2'** 4 LEVEL COMMERCIAL OFFICE SPACE (FITOUT BY TENANT)

-SUN SHADING

BUILDING 1&2 - COMMERICIAL - GROUND FLOOR

1: 200

BUILDING 1&2 - COMMERCIAL - LEVELS 1 - 3



-SUN SHADING

North

This drawing and design is subject to Reid Campbell (NSW) Pty Ltd copyright and may not be reproduced without prior written consent. Contractor to verify all dimensions on site before commencing work. Report all discrepancies to project manager prior to construction. Figured dimensions to be taken in preference to scaled drawings. All work is to conform to relevant Australian Standards and other Codes as applicable, together with other Authorities' requirements and regulations.

MOOREBANK PRECINCT EAST STAGE 2

MOOREBANK AVENUE, MOOREBANK, NSW





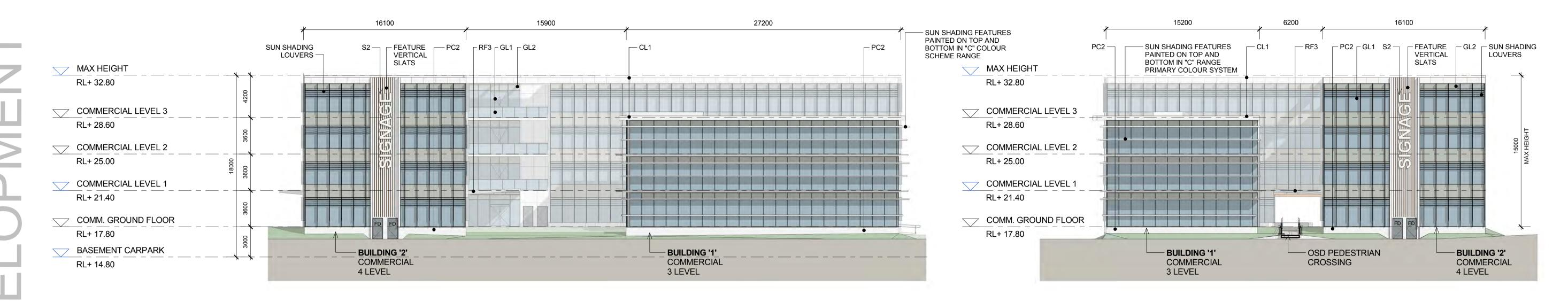
REIDCAMPBELL
Architecture, Interiors, Planning
ACN 002 033 801 ABN 28 317 605 875
Level 15, 124 Walker Street
North Sydney NSW 2060 Australia
Tel: 61 02 9954 5011 Email: sydney@reidcampbell.com

Fax: 61 02 9954 4946 Web: www.reidcampbell.com

FREIGHT VILLAGE - BLG 1&2 - FLOOR PLANS

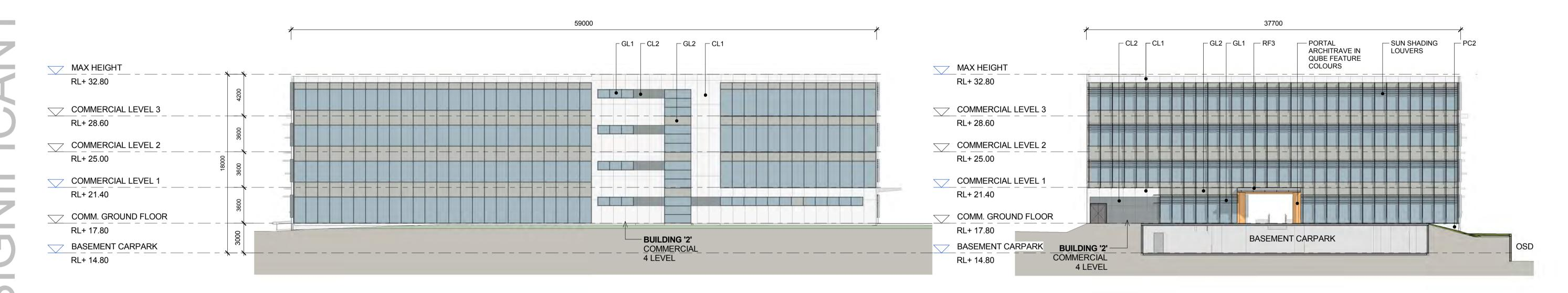
Drawn	Checked	Print Date S	Scale @ A1		
MF	SK	20/06/2017	1 : 200		
Project N	Number	Document Number	Issue		
11512	23	SSS2-RCG-AR-DWG-1410	D		
Drawing	Number				
115123_A_SSD_1410					

FREIGHT VILLAGE - BLG 1&2 - ELEVATIONS



COMMERCIAL - SOUTH ELEVATION

COMMERCIAL - WEST ELEVATION



































FRITTED GLASS

MOOREBANK AVENUE, MOOREBANK, NSW

PANEL, COLOUR: LIGHT GREY

VISION GLASS WITH ALUMINIUM

MID-TONE GRAY

METAL FRAMED LOUVRES COLOUR: WINDSPRAY

HIGH QUALITY OFF FORM CONCRETE, UNPAINTED

BACKLIT ILLUMINATED SIGNAGE

1. ALL LEVELS AND EXTENTS ARE INDICATIVE & SHOULD BE READ IN CONJUNCTION WITH CIVIL ENG. DWGS FOR FINAL LEVELS OF ALL EARTH WORKS AND 2. ALL SERVICES RELOCATION TO BE

This drawi Campbell not be rep consent. Con site bef discrepand construction in preferent to conformand other other Auth regulation

	Issue	Description	Date	Ver
	Α	PRELIMINARY ISSUE	07/10/2016	
wing and design is subject to Reid	В	PRELIMINARY ISSUE	04/11/2016	
ell (NSW) Pty Ltd copyright and may eproduced without prior written	С	PRELIMINARY ISSUE	31/05/2017	
	D	RESPONSE TO SUBMISSIONS	20/06/2017	
. Contractor to verify all dimensions				
pefore commencing work. Report all				
ancies to project manager prior to				
ction. Figured dimensions to be taken rence to scaled drawings. All work is				
rm to relevant Australian Standards				
er Codes as applicable, together with				
uthorities' requirements and				
ons.				

MOOREBANK PRECINCT EAST STAGE 2





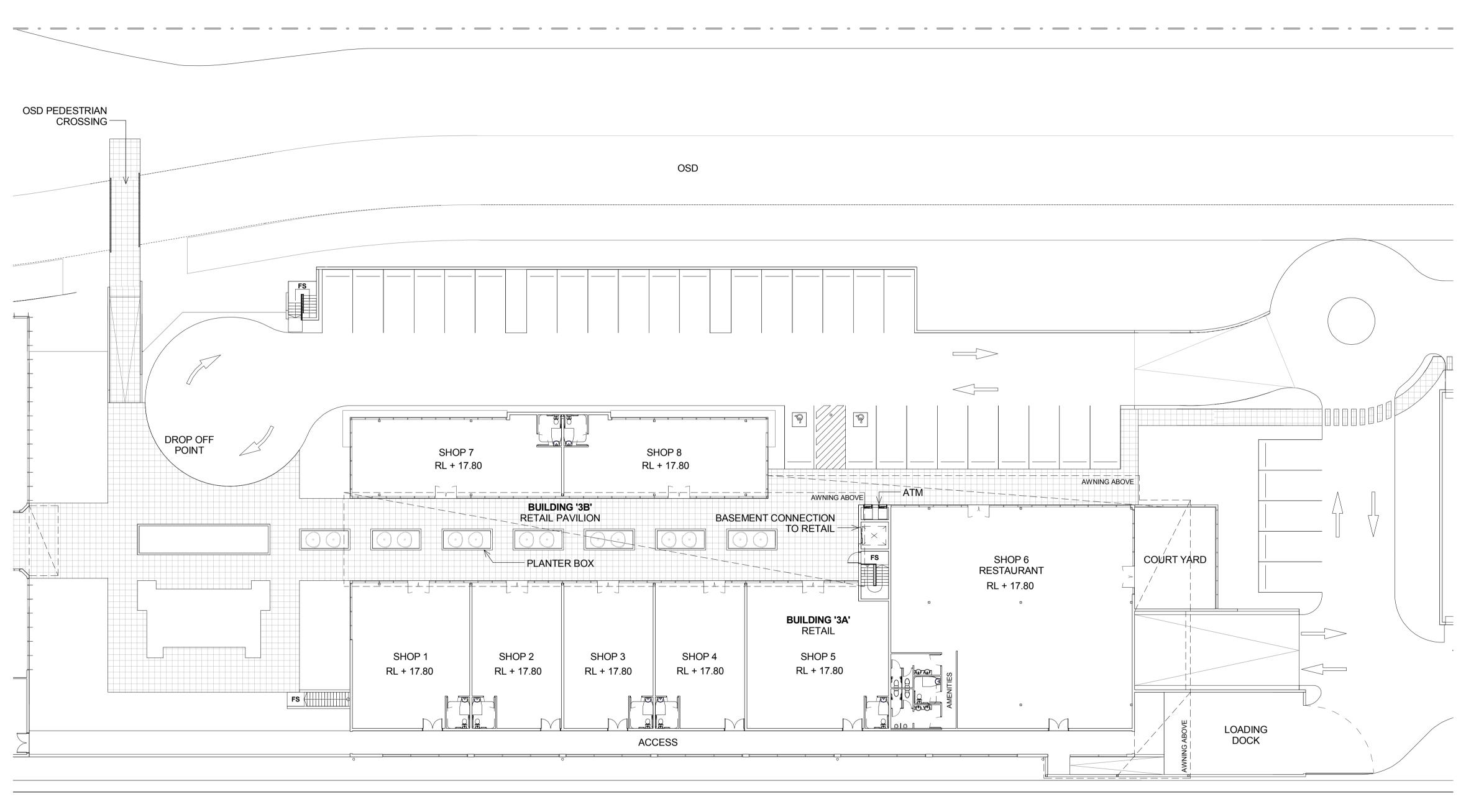


Fax: 61 02 9954 4946 Web: www.reidcampbell.com

FREIGHT VILLAGE - BLG 1&2 -**ELEVATIONS**



FREIGHT VILLAGE - BLG 3 - GROUND FLOOR PLAN



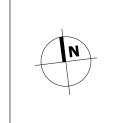
BUILDING 3 - RETAIL - GROUND FLOOR

FS FIRE STAIRS
RSD ROLLER SHUTTER DOOR
DP DOWN PIPE
OSD ON SITE DETENTION

NOTES:

1. ALL LEVELS AND EXTENTS ARE INDICATIVE & SHOULD BE READ IN CONJUNCTION WITH CIVIL ENG. DWGS FOR FINAL LEVELS OF ALL EARTH WORKS AND EXCAVATION.

2. ALL SERVICES RELOCATION TO BE CONFIRMED BY ENG.



This drawing and design is subject to Reid Campbell (NSW) Pty Ltd copyright and may not be reproduced without prior written consent. Contractor to verify all dimensions on site before commencing work. Report all discrepancies to project manager prior to construction. Figured dimensions to be taken in preference to scaled drawings. All work is to conform to relevant Australian Standards and other Codes as applicable, together with other Authorities' requirements and regulations.

Issue
A PRELIMINARY ISSUE
B PRELIMINARY ISSUE
C PRELIMINARY ISSUE
D RESPONSE TO SUBMISSIONS
I
en
s
s
th

LIMINARY ISSUE 107/10/2016 104/11/2016 11MINARY ISSUE 131/05/2017 17PONSE TO SUBMISSIONS 120/06/2017 105/2017 1

MOOREBANK AVENUE, MOOREBANK, NSW



TACTICAL GROUP

Architect

REIDCAMPBELL

Architecture, Interiors, Planning

ACN 002 033 801 ABN 28 317 605 875

Level 15, 124 Walker Street

North Sydney NSW 2060 Australia

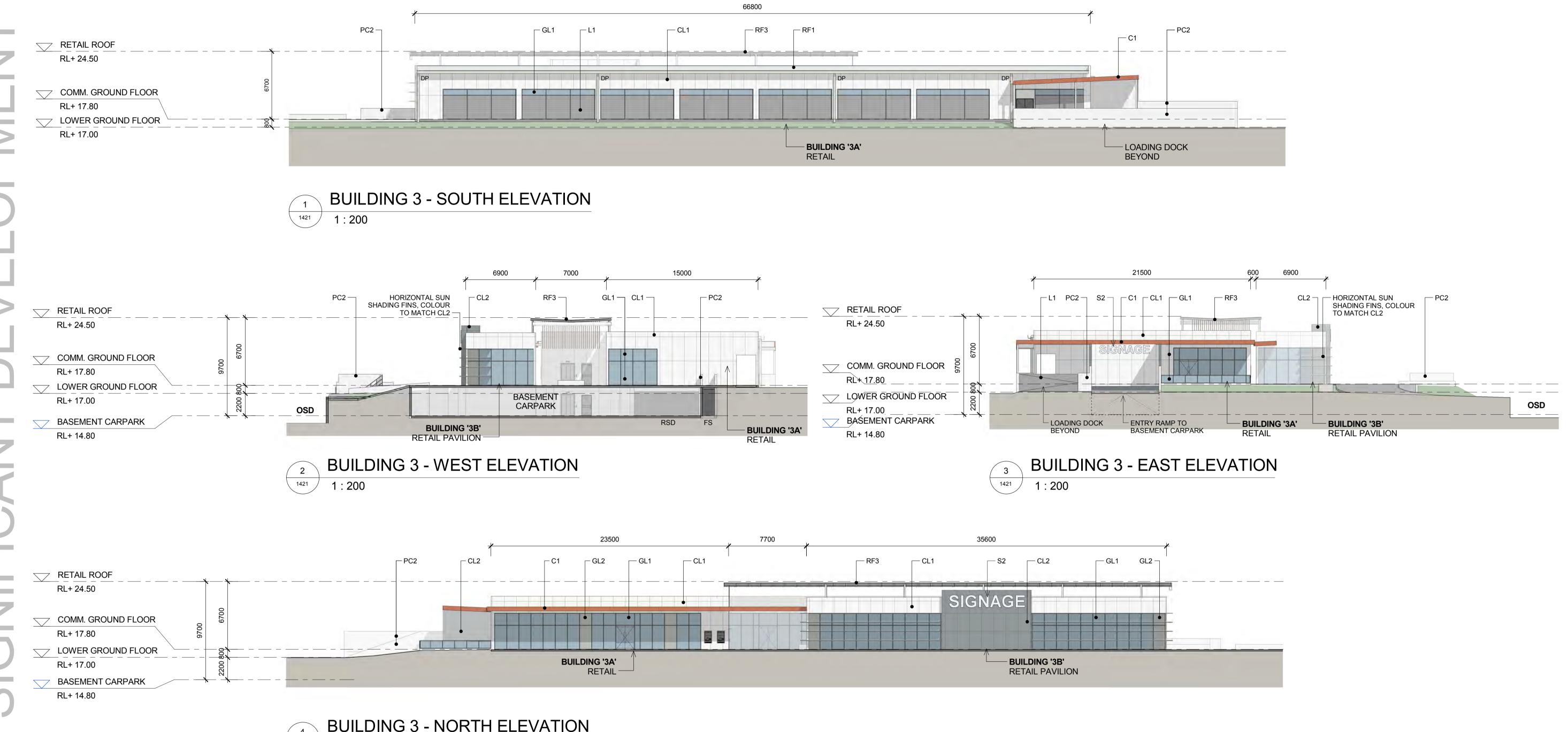
Tel: 61 02 9954 5011 Email: sydney@reidcampbell.com

Fax: 61 02 9954 4946 Web: www.reidcampbell.com

FREIGHT VILLAGE - BLG 3 - GROUND FLOOR PLAN

Drawn	Checked	Print Date	Scale @ A1	
MF	SK	20/06/2017	1:200	
Project N	lumber	Document Number	Issue	
11512	23	SSS2-RCG-AR-DWG-142	20 D	
Drawing	Number			
115123_A_SSD_1420				


FREIGHT VILLAGE - BLG 3 - ELEVATIONS


























HIGH QUALITY OFF FORM

CONCRETE, UNPAINTED

TENANT SIGNAGE

BACKLIT ILLUMINATED SIGNAGE

1. ALL LEVELS AND EXTENTS ARE INDICATIVE & SHOULD BE READ IN CONJUNCTION WITH CIVIL ENG. DWGS FOR FINAL LEVELS OF ALL EARTH WORKS AND 2. ALL SERVICES RELOCATION TO BE

This drawing and design is subject to Reid Campbell (NSW) Pty Ltd copyright and may not be reproduced without prior written consent. Contractor to verify all dimensions on site before commencing work. Report all discrepancies to project manager prior to construction. Figured dimensions to be taken in preference to scaled drawings. All work is to conform to relevant Australian Standards and other Codes as applicable, together with other Authorities' requirements and regulations.

A PRELIMINARY ISSUE RESPONSE TO SUBMISSION

MOOREBANK PRECINCT EAST STAGE 2

MOOREBANK AVENUE, MOOREBANK, NSW



TACTICAL GROUP

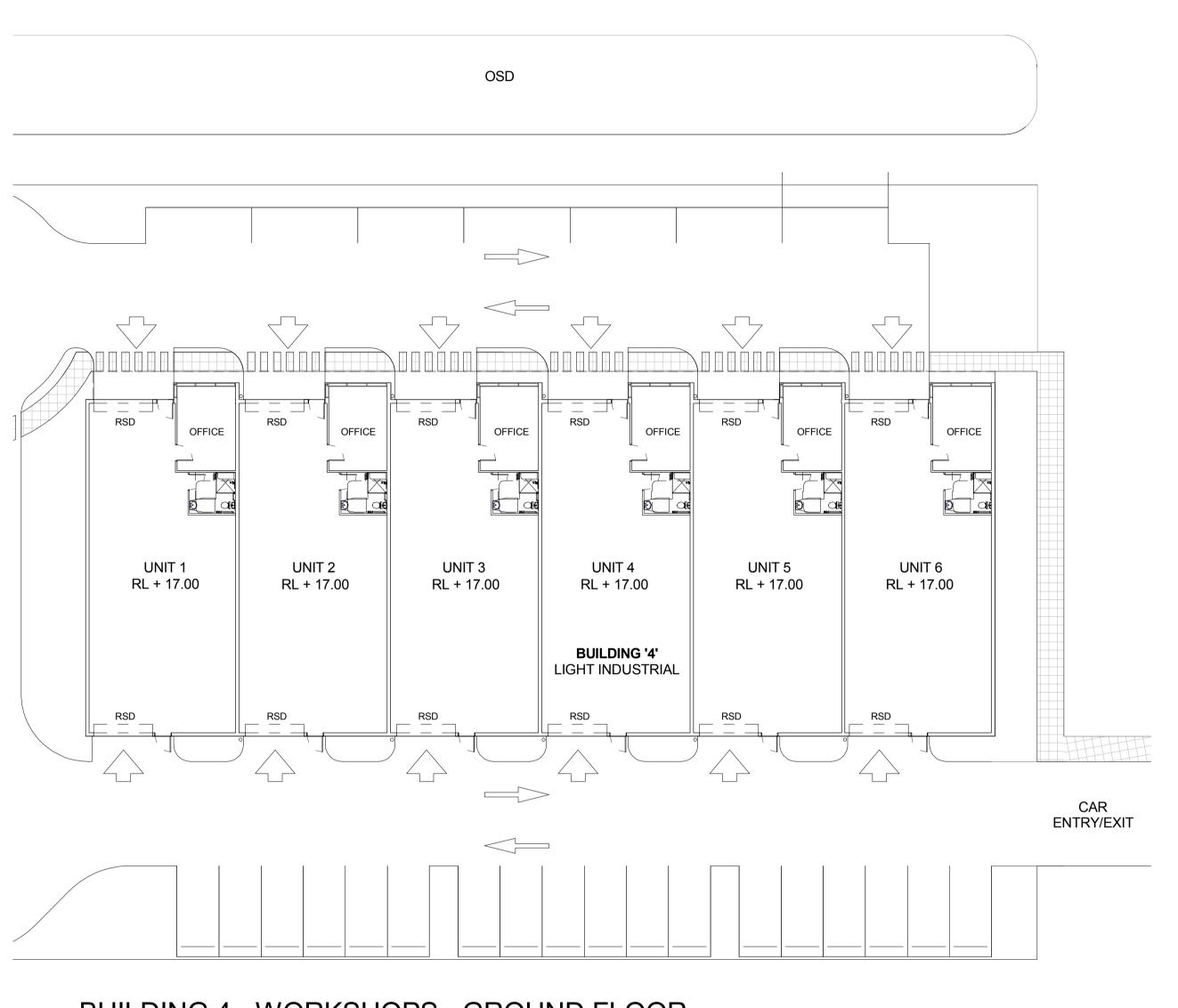
Architecture, Interiors, Planning ACN 002 033 801 ABN 28 317 605 875 Level 15, 124 Walker Street North Sydney NSW 2060 Australia Tel: 61 02 9954 5011 Email: sydney@reidcampbell.com

Fax: 61 02 9954 4946 Web: www.reidcampbell.com

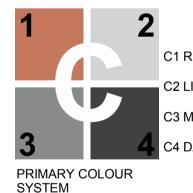
FREIGHT VILLAGE - BLG 3 -**ELEVATIONS**

СО	NFIRMED	BY ENG.	
Drawn	Checked	Print Date S	Scale @ A1
MF	SK	20/06/2017	1:200
Project N	Number	Document Number	Issue
11512	23	SSS2-RCG-AR-DWG-1421	D
Drawing	Number		
11	5123	3_A_SSD_14	21

FREIGHT VILLAGE - BLG 4 - GROUND FLOOR & ELEVATIONS



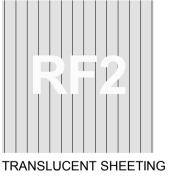
BUILDING 4 - WORKSHOPS - GROUND FLOOR 1430



C2 LIGHT GREY C3 MID GREY



METAL PROFILED ROOF SHEETING "SHALE GREY"



TENANT SIGNAGE BACKLIT ILLUMINATED SIGNAGE



ALUMINIUM COMPOSITE PANEL, COLOUR: LIGHT GREY



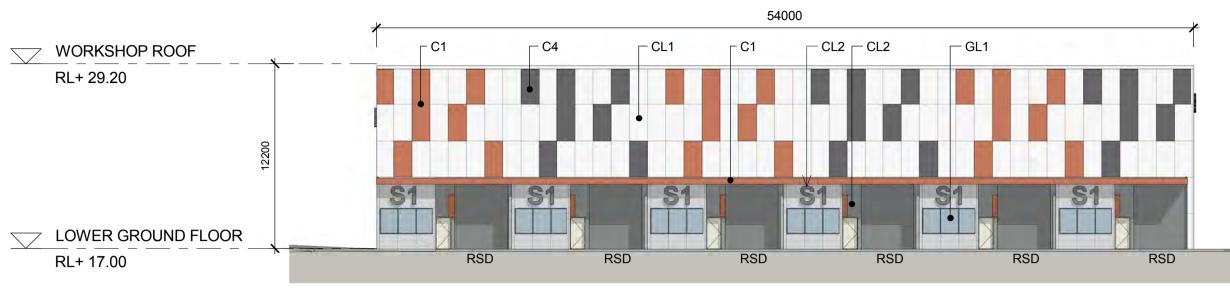
ALUMINIUM COMPOSITE PANEL, MOUSE GRAY, OR WINDSPRAY



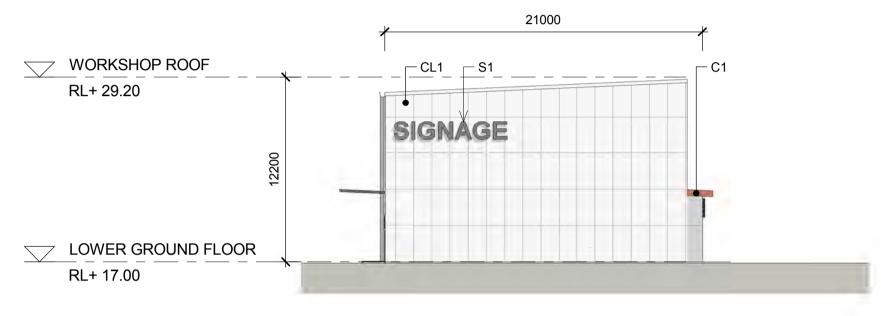
MOOREBANK AVENUE, MOOREBANK, NSW

DARK GRAY

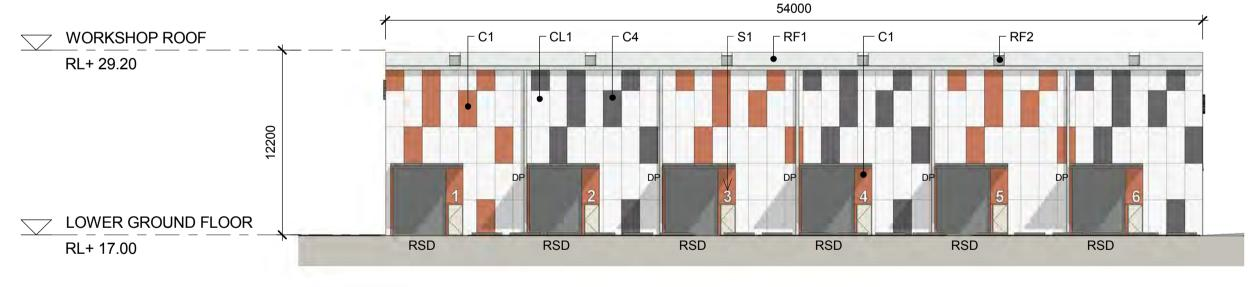




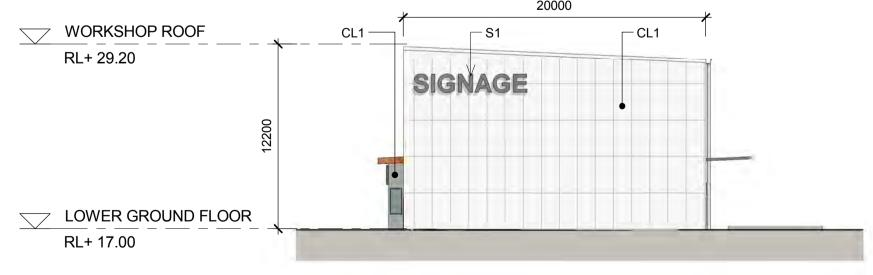
BUILDING 4 - NORTH ELEVATION 1:250



BUILDING 4 - EAST ELEVATION 1430



BUILDING 4 - SOUTH ELEVATION



BUILDING 4 - WEST ELEVATION 1430

OS	D	ON SITE I	DETENTION
1. A IND CO FIN EXC 2. A	ICATIVE NJUNCTI AL LEVEI CAVATIO ILL SERV	LS AND EXTENTS AF & SHOULD BE READ ON WITH CIVIL ENG LS OF ALL EARTH W N. ICES RELOCATION D BY ENG.	O IN . DWGS FOR ORKS AND
Drawn	Checked	Print Date	Scale @ A1
N 4 -	017	00/00/0047	A - ' !' ! !

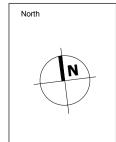
FIRE STAIRS

DOWN PIPE


ROLLER SHUTTER DOOR

LEGEND:

RSD



This drawing and design is subject to Reid Campbell (NSW) Pty Ltd copyright and may not be reproduced without prior written consent. Contractor to verify all dimensions on site before commencing work. Report all discrepancies to project manager prior to construction. Figured dimensions to be taken in preference to scaled drawings. All work is to conform to relevant Australian Standards and other Codes as applicable, together with other Authorities' requirements and



MOOREBANK PRECINCT EAST STAGE 2





Architecture, Interiors, Planning ACN 002 033 801 ABN 28 317 605 875 Level 15, 124 Walker Street North Sydney NSW 2060 Australia Tel: 61 02 9954 5011 Email: sydney@reidcampbell.com

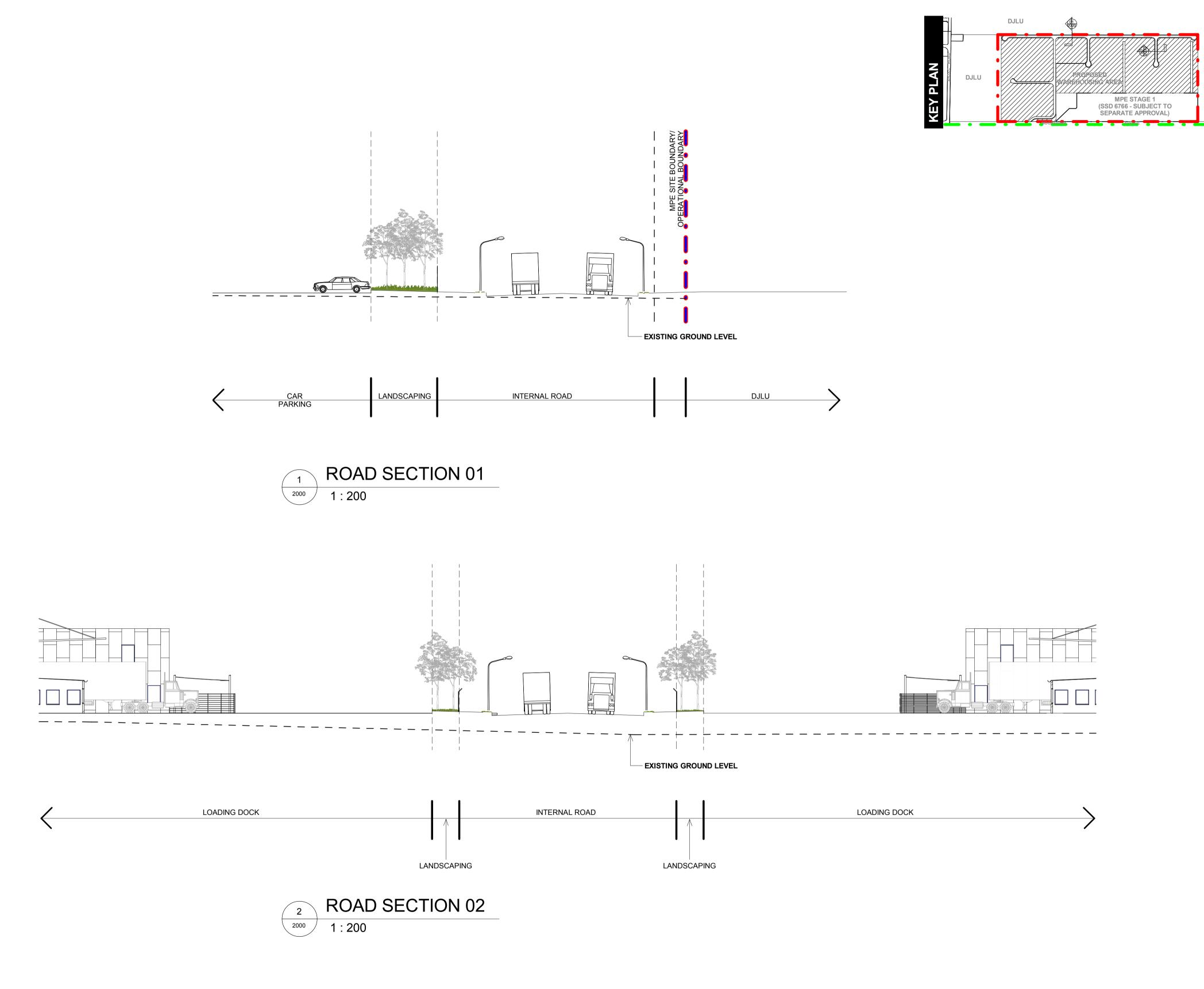
Fax: 61 02 9954 4946 Web: www.reidcampbell.com

FREIGHT VILLAGE - BLG 4 - GROUND **FLOOR & ELEVATIONS**

Drawn	Checked	Print Date	Scale @ A1	
MF	SK	20/06/2017	As indicated	
Project Number		Document Number	Issue	
115123		SSS2-RCG-AR-DWG-1430		
Drawing	Number			
11:	115123_A_SSD_1430			

ROAD NETWORK





N/A

This drawing and design is subject to Reid Campbell (NSW) Pty Ltd copyright and may not be reproduced without prior written consent. Contractor to verify all dimensions on site before commencing work. Report all discrepancies to project manager prior to construction. Figured dimensions to be taken in preference to scaled drawings. All work is to conform to relevant Australian Standards and other Codes as applicable, together with other Authorities' requirements and regulations.

Issue Description

A PRELIMINARY ISSUE
B PRELIMINARY ISSUE
C PRELIMINARY ISSUE
itten
D PRELIMINARY ISSUE
mensions
Report all
prior to
to be taken
All work is
Standards
gether with
d

MOOREBANK PRECINCT EAST STAGE 2

MOOREBANK AVENUE, MOOREBANK, NSW

SIMTA SYDNEY INTERMODAL TERMINAL ALLIANCE

TACTICAL GROUP

Architect

REIDCAMPBELL

Architecture, Interiors, Planning

ACN 002 033 801 ABN 28 317 605 875

Level 15, 124 Walker Street

North Sydney NSW 2060 Australia

Tel: 61 02 9954 5011 Email: sydney@reidcampbell.com

Fax: 61 02 9954 4946 Web: www.reidcampbell.com

Prawing Title

ROAD NETWORK

NOTES:

1. ALL LEVELS AND EXTENTS ARE INDICATIVE & SHOULD BE READ IN CONJUNCTION WITH CIVIL ENG. DWGS FOR FINAL LEVELS OF ALL EARTH WORKS AND EXCAVATION.

2. ALL SERVICES RELOCATION TO BE CONFIRMED BY ENG.

Drawn Checked Print Date Scale @ A1 MF SK 20/06/2017 As indicated

Project Number Document Number Issue

115123 SSS2-RCG-AR-DWG-2000 F

Drawing Number

115123_A_SSD_2000

MPE SITE BOUNDARY

MPE STAGE 2 OPERATIONAL BOUNDARY (SSD 16-7628)

EXISTING GROUND LEVEL

LEGEND:

SIGNAGE STRATEGY PLAN

